

28 MAY 2025

Michał Nowakowski | Joint Chief Executive Officer, Member of the Board Piotr Nielubowicz | Chief Financial Officer, Member of the Board Karolina Gnaś | Vice President, Investor Relations





ULTIMATE EDITION



COMING AT LAUNCH DAY JUNE 5, 2025



PHANTOM LIBERTY

LOMILLION

COPIES SOLD*

*as of 28 May 2025 - Cyberpunk 2077: Phantom Liberty (copies of the expansion sold separately & in the Ultimate Edition bundle)



10 YEARS OF THE WIDHINER



60 MILLION COPIES SOLD*

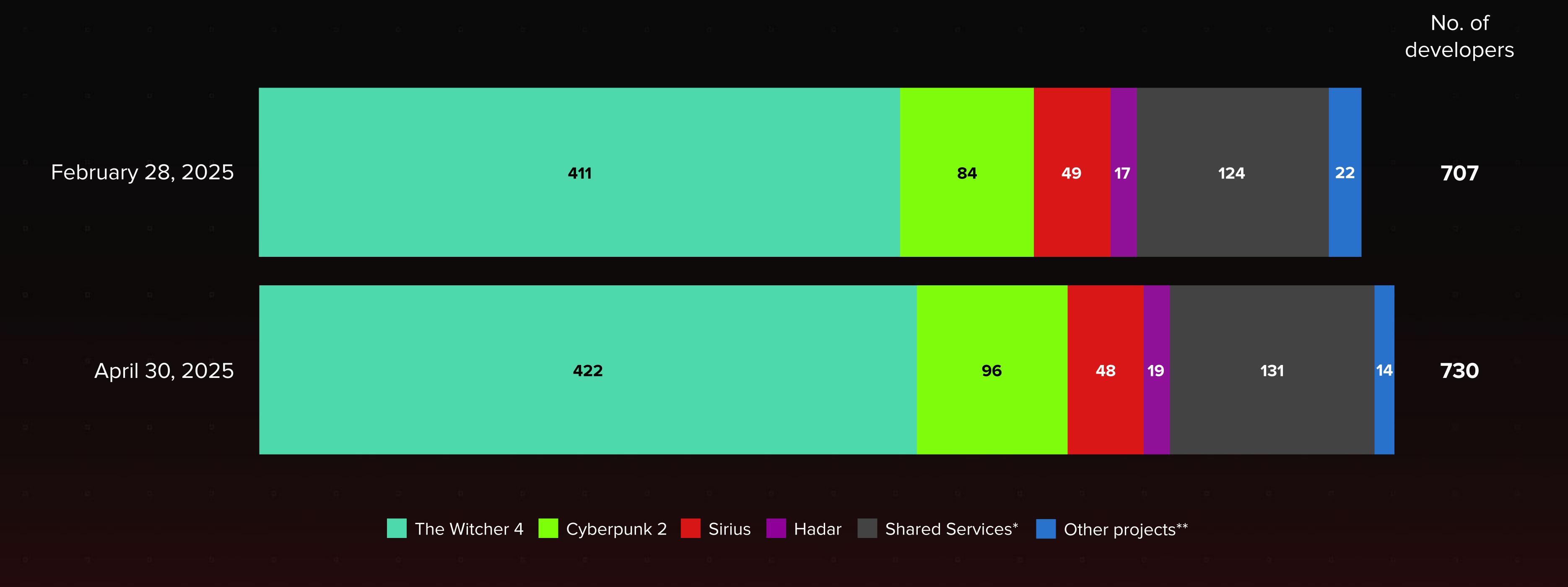
*as of 28 May 2025 - The Witcher 3: Wild Hunt copies sold (base game & GOTY version // not including expansions sold separately)



2.4 BILLION PLN REVENUE*

*as of 28 May 2025 - revenue from The Witcher 3: Wild Hunt (base game & GOTY version & expansions sold separately)

Development teams engaged in ongoing projects



*e.g. Localization, Quality Assurance, Data, Insights & Experiences, Artificial Intelligence
**including unannounced projects developed internally or by third parties (the number of third-party developers involved is not included in this count)

Financial Results

OF THE CD PROJEKT GROUP

CD PROJEKT GROUP — Profit and loss account

	CD PRO	JEKT GROUP	RED	GOG	eliminations	Q1 2025 vs.	Q1 2025 vs.	
	Q1 2024	Q1 2025	Q1 2025	Q1 2025	Q1 2025	Q1 2024 [PLN]	Q1 2024 [%]	
Sales revenue	226 785	226 305	181 101	48 682	-3 478	-480	0%	
Sales of products and services	186 219	181 201	179 079	420	1702	-5 018	-3%	
— CP 2077 + expansion *	<i>146 235</i>	143 996	142 737			<i>-2 239</i>	-2%	
- The Witcher 1, 2, 3 + expansions *	28 226	29 434	29 213			1208	4%	
Sales of goods for resale and materials	40 566	45 104	2 022	48 262	-5 180	4 538	11%	
Cost of sales	62 053	46 463	15 046	35 026	-3 609	-15 590	-25%	
Cost of products and services sold	31 631	12 281	12 269	26	-14	-19 350	-61%	
Cost of goods for resale and materials sold	30 422	34 182	2 777	35 000	-3 595	3 760	12%	
Gross profit on sales	164 732	179 842	166 055	13 656	131	15 110	9%	
Operating costs	83 436	84 248	71 470	12 838	-60	812	1%	
Selling expenses	31 229	31 670	22 051	9 650	-31	441	1%	
Administrative expenses	54 359	53 028	49 930	3 127	-29	-1 331	-2%	
– Research works costs	20 643	8 186	8 186			-12 457	-60%	
Other operating income less expenses	2 152	450	511	-61		-1702	-79%	
EBIT	81 296	95 594	94 585	818	191	14 298	18%	
Financial income less costs	15 894	17 717	17 954	-255	18	1823	11%	
Income tax	-2 872	27 308	27 116	154	38	30 180	-1 051%	
 Adjustments relating to prior years 		21 847	21 847			21 847		
Net profit	100 062	86 003	85 423	409	171	-14 059	-14%	
Net profitability	44.1%	38.0%	47.2%	0.8%				

CD PROJEKT GROUP — assets

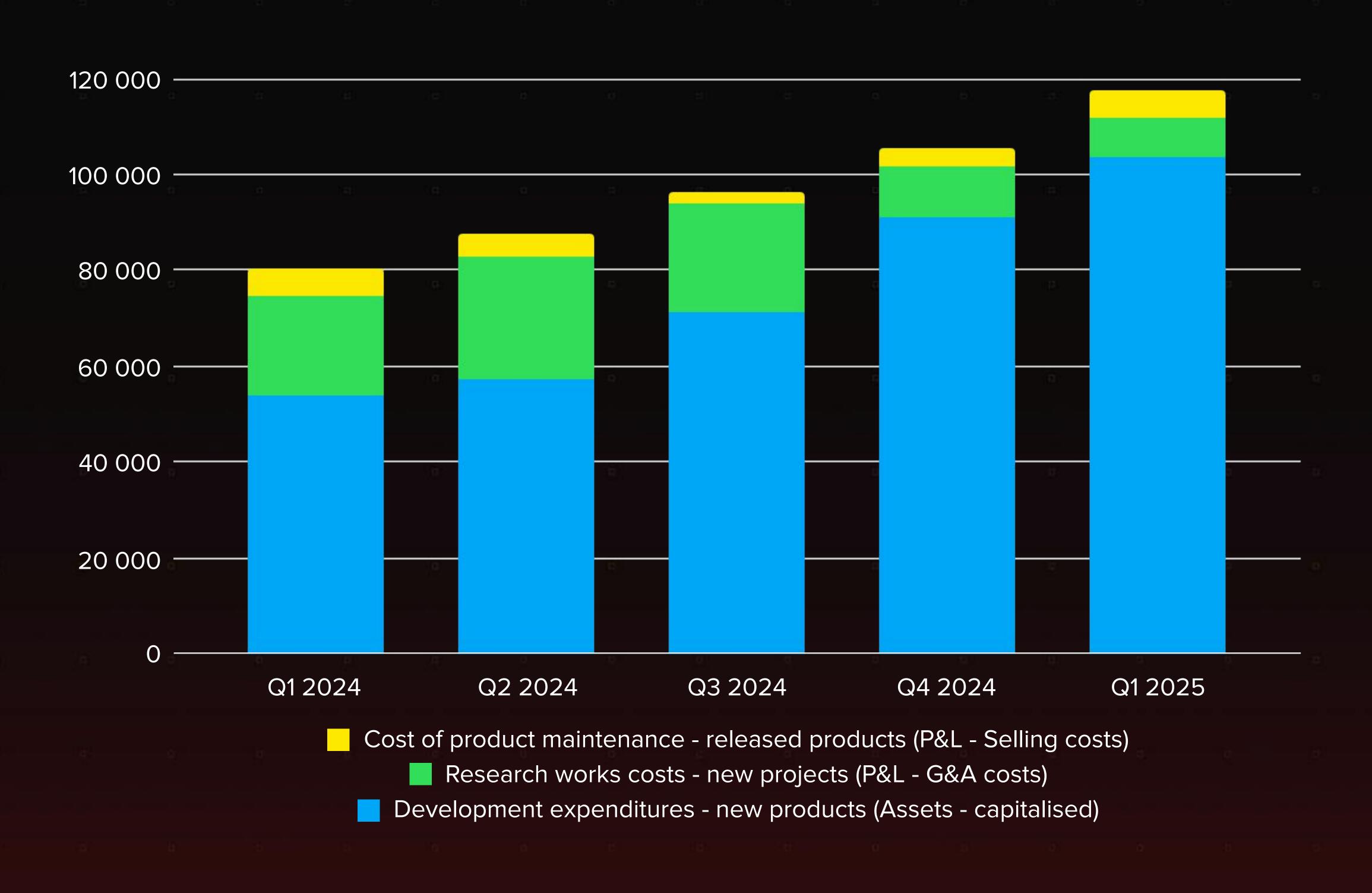
Assets	31.12.2024	31.03.2025	change	change %
Non-current assets	1 574 164	1729 873	155 709	10%
Expenditure on development projects	695 421	785 199	89 778	13%
– New development during Q1 2025			103 814	
– Amortization during Q1 2025			14 036	
Other financial assets *	292 137	329 876	37 739	13%
Property, plant and equipment, investment properties	294 583	316 006	21 423	7%
Deferred tax assets	101 989	109 474	7 485	7%
Other non-current assets	190 034	189 318	-716	0%
Current assets	1 468 260	1389 258	-79 002	-5%
Trade receivables	167 628	87 603	-80 025	-48%
Other financial assets *	540 620	470 167	-70 453	-13%
Cash and bank deposits *	647 410	704 628	57 218	9%
Other current assets	112 602	126 860	14 258	13%
Total assets	3 042 424	3 119 131	76 707	3%
*Cash, bank deposits and bonds — total	1472 034	1 489 078	17 044	1%

CD PROJEKT GROUP – equity and liabilities

Equity and liabilities	(0)		95	a a		0	0	181	361	31.12.202	24	31.03.2025	ch	ange	change %
Equity										2 800 66	57	2 892 578	S	1 911	3%
Liabilities		· c	2	o	9	9	0		a.	241 75	57	226 553	-15	204	-6%
Liabilities										120 82	27	84 999	-35	828	-30%
Deferred income										16 84	-O	19 106	2	266	13%
Provisions										104 09	0	122 448	18	358	18%
Total liabilities and equit	У									3 042 42	24	3 119 131	76	707	3%

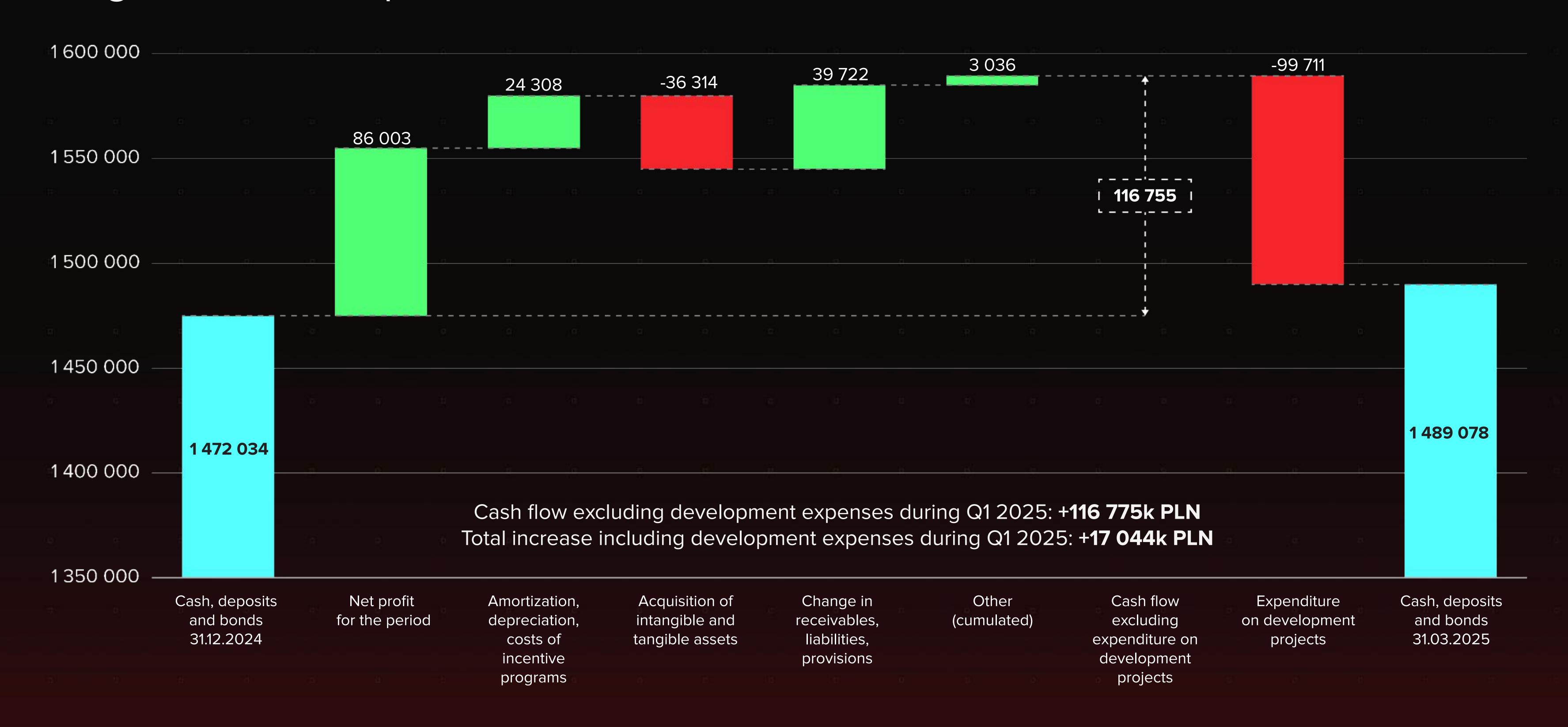
CD PROJEKT RED

Research, development & product maintenance costs



CD PROJEKT GROUP

Changes in cash, deposits & bonds



BOARD RECOMMENDATION CONCERNING DIVIDEND PAYOUT

99 910 510 PLN - TOTAL DIVIDEND
1 PLN - DPS

Thank you

ir@cdprojekt.com karolina.gnas@cdprojekt.com

Legal Disclaimer

This presentation was created by CD PROJEKT S.A. ("CD PROJEKT").

Data contained in this presentation is valid as of the day of its preparation. Consequently, this presentation will not be subject to changes, updates or modifications to account for events which might occur after this day.

The presentation outlines the activities of CD PROJEKT and the CD PROJEKT Group. It is purely informative in scope and should not be regarded as offering investment advice. Information contained in this presentation must not be construed as assurances, projections or forecasts regarding future accomplishments or earnings of CD PROJEKT or of the CD PROJEKT Group.

Although due diligence was applied in preparing this presentation, it may nevertheless contain ambiguities. Under no circumstances should this presentation be construed as a purchase recommendation, an invitation to subscribe to, or an offer to recommend purchase or subscription to any securities issued by CD PROJEKT.

The recipients of this presentation bear all responsibility for their own analyses and assessments regarding the status of the market as well as the condition and potential future earnings of CD PROJEKT which may be based on information contained herein. CD PROJEKT wishes to advise all parties accessing this presentation that the sole authoritative source of information concerning the Company's earnings, projections, events and indicators is represented by the current and periodic reports published by CD PROJEKT in the course of discharging its reporting obligations under Polish law.

This presentation is not to be circulated in territories and states where public circulation and sharing of information contained herein may be subject to legal restrictions. Parties accessing this presentation are advised to familiarize themselves with any such restrictions beforehand.

CD PROJEKT S.A. or any of its affiliates in the capital group ("CD PROJEKT") with regards to any kind of, either sponsored or unsponsored ADR ("alternative depositary receipts") or any other financial instruments of this kind ("Financial Instruments") does not (i) make any warranties, expressed or implied, as to the accuracy, adequacy or completeness or any of the information connected with the Financial Instruments, (ii) support or encourage the creation of any kind of the Financial Instruments. CD PROJEKT does not represent any depository institution, bank or anyone nor should any such entity/person.

CD PROJEKT shall have no responsibility or liability for the Financial Instruments. In case of any question, the holder of any Financial Instruments (as defined above) shall receive all the essential information at the institution issuing such Financial Instruments or any institution supporting such issuance of the Financial Instruments.