CD PROJEKT GROUP Q1 2024 Earnings

28 MAY 2024

Michał Nowakowski | Joint Chief Executive Officer, Member of the Board Piotr Nielubowicz | Chief Financial Officer, Member of the Board Adam Kiciński | Chief Strategy Officer, Member of the Board

OVERWHELMINGLY POSITIVE

95% positive reviews achieved on May 10th*



*from the last 30 days before May 10th



Share of monthly positive reviews for Cyberpunk 2077



*review bombing linked to the war in Ukraine

Source: Steam







EVOLVING GAME





FREE TRIAL



5 HOURS OF PLAYTIME



AVAILABLE FOR FREE



NO SUBSCRIPTION REQUIRED



XBOX SERIES X | S





Development teams engaged in ongoing projects



Financial Results OF THE CD PROJEKT GROUP

CD PROJEKT GROUP — Profit and loss account

	CD PRO	JEKT GROUP	RED	GOG	eliminations	Q1 2024 vs.	Q1 2024 vs.
	Q1 2023	Q1 2024	Q1 2024	Q1 2024	Q1 2024	Q1 2023 [PLN]	Q1 2023 [%]
Sales revenue	174 757	226 785	187 238	44 234	-4 687	52 028	30%
Sales of products and services	131 023	186 219	184 341	102	1 776	55 196	42%
— CP 2077 + expansion *	75 396	146 235	144 524			70 839	94%
- The Witcher 1, 2, 3 + expansions *	48 065	28 226	28 061			-19 840	-41%
Sales of goods for resale and materials	43 734	40 566	2 897	44 132	-6 463	-3 168	-7%
Cost of sales	54 252	62 053	34 644	32 188	-4 779	7 801	14%
Cost of products and services sold	21 858	31 631	31 771		-140	9 773	45%
Cost of goods for resale and materials sold	32 394	30 422	2 873	32 188	-4 639	-1 972	-6%
Gross profit on sales	120 505	164 732	152 594	12 046	92	44 227	37%
Operating costs	49 480	83 436	71 451	11 945	40	33 956	69%
Selling expenses	39 048	31 229	21 487	9 788	-46	-7 819	-20%
 Cost of product maintenance 	11 663	5 814	5 814			-5 849	-50%
Administrative expenses	30 328	54 359	52 183	2 167	9	24 031	79%
– Research works costs	1 430	20 643	20 643			19 213	1344%
 Stock based incentive programs 	1 159	4 083	3 949	134		2 924	252%
Other operating income less expenses	19 896	2 152	2 219	10	-77	-17 744	-89%
 Project Sirius - impairment/adjustment (balance) 	18 786					-18 786	-100%
EBIT	71 025	81 296	81 143	101	52	10 271	14%
Financial income less costs	8 825	15 894	15 845	16	33	7 069	80%
Income tax	10 450	-2 872	-2 950	79	-1	-13 322	-127%
– Current income tax	12 681	13 629	13 346	283		948	7%
 Change of deferred tax calculation 	-2 231	-16 501	-16 296	-205	-1	-14 270	640%
Net profit	69 400	100 062	99 938	38	86	30 662	44%
Net profitability	39.7%	44.1%	53.4%	0.1%			

CD PROJEKT GROUP — assets

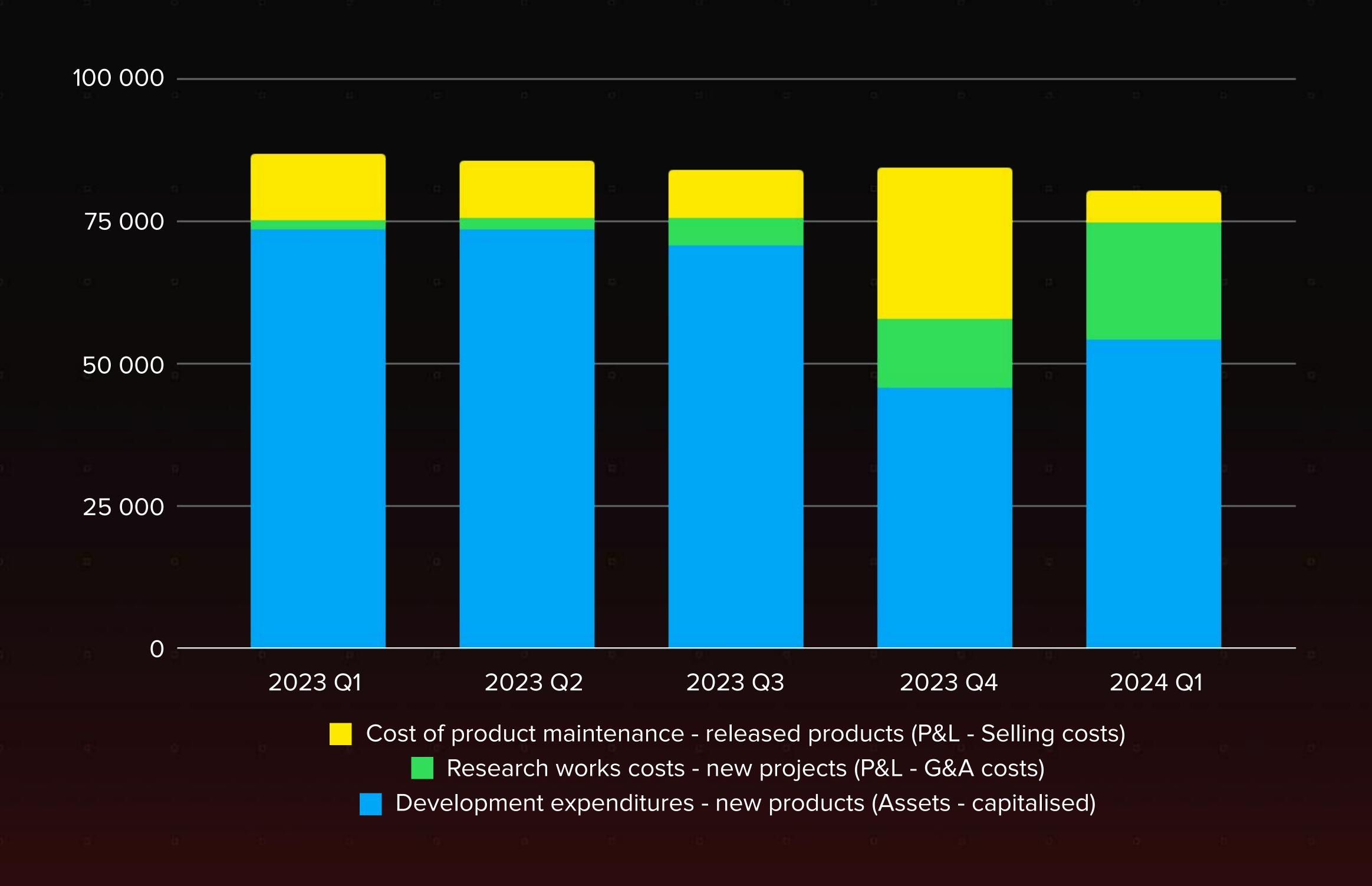
Assets	31.12.2023	31.03.2024	change	change %
Non-current assets	1 450 685	1 471 688	21 003	1%
Expenditure on development projects	527 182	555 264	28 082	5%
 New development during Q1 2024 			54 535	
– Depreciation during Q1 2024			-26 453	
Other financial assets *	455 907	417 019	-38 888	-9%
Property, plant and equipment, investment properties	217 283	234 878	17 595	8%
Deferred tax assets	43 433	59 935	16 502	38%
Other non-current assets	206 880	204 593	-2 288	-1%
Current assets	1 162 815	1 251 531	88 716	8%
Trade receivables	193 520	88 035	-105 485	-55%
Other financial assets *	362 719	426 029	63 310	17%
Cash and bank deposits *	516 259	620 739	104 480	20%
Other current assets	90 317	116 728	26 411	29%
Total assets	2 613 500	2 723 219	109 719	4%
*Cash, bank deposits and bonds – total	1309 459	1 446 129	136 670	10%

CD PROJEKT GROUP – equity and liabilities

Equity and liabilities	100	10	181	(0)	0	(8)	261	31.12.2023	31.03.2024	change	change %
Equity								2 403 223	2 507 085	103 862	4%
Liabilities								210 277	216 134	5 857	3%
Liabilities								103 914	95 871	-8 043	-8%
Deferred income								15 485	15 031	-454	-3%
Provisions								90 878	105 232	14 354	16%
Total liabilities and equity								2 613 500	2 723 219	109 719	4%

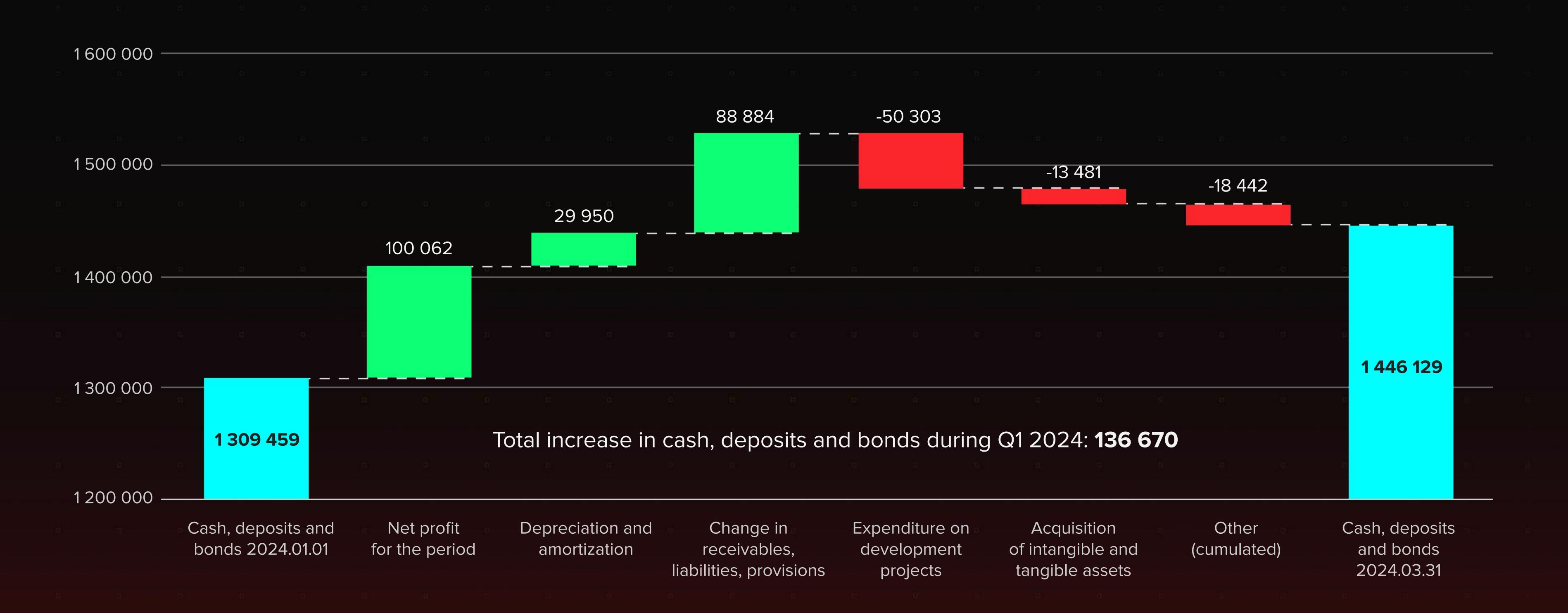
CD PROJEKT RED

Research, development & product maintenance costs



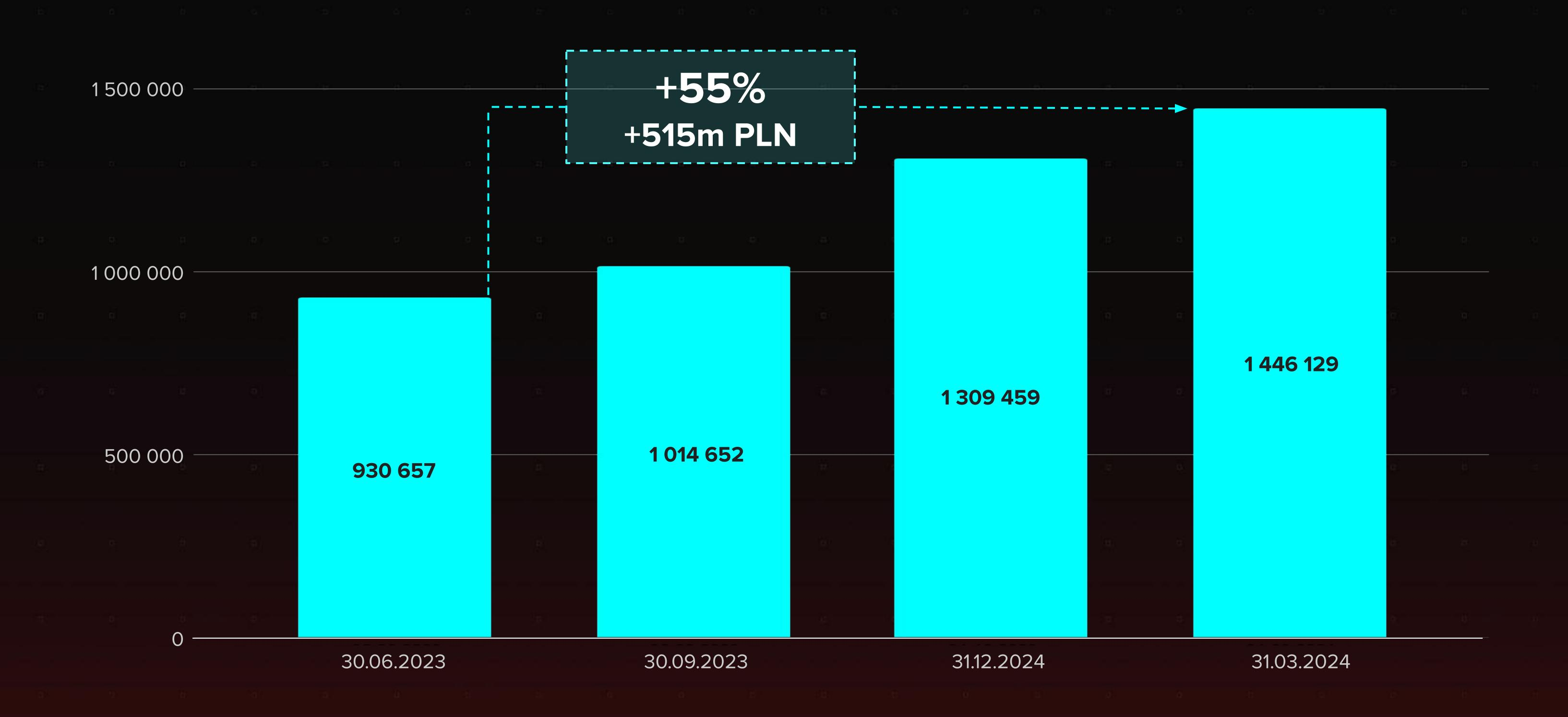
CD PROJEKT GROUP

Changes in cash, deposits & bonds



CD PROJEKT GROUP

Changes in cash, deposits & bonds







Legal Disclaimer

This presentation was created by CD PROJEKT S.A. ("CD PROJEKT").

Data contained in this presentation is valid as of the day of its preparation. Consequently, this presentation will not be subject to changes, updates or modifications to account for events which might occur after this day.

The presentation outlines the activities of CD PROJEKT and the CD PROJEKT Group. It is purely informative in scope and should not be regarded as offering investment advice. Information contained in this presentation must not be construed as assurances, projections or forecasts regarding future accomplishments or earnings of CD PROJEKT or of the CD PROJEKT Group.

Although due diligence was applied in preparing this presentation, it may nevertheless contain ambiguities. Under no circumstances should this presentation be construed as a purchase recommendation, an invitation to subscribe to, or an offer to recommend purchase or subscription to any securities issued by CD PROJEKT.

The recipients of this presentation bear all responsibility for their own analyses and assessments regarding the status of the market as well as the condition and potential future earnings of CD PROJEKT which may be based on information contained herein. CD PROJEKT wishes to advise all parties accessing this presentation that the sole authoritative source of information concerning the Company's earnings, projections, events and indicators is represented by the current and periodic reports published by CD PROJEKT in the course of discharging its reporting obligations under Polish law.

This presentation is not to be circulated in territories and states where public circulation and sharing of information contained herein may be subject to legal restrictions. Parties accessing this presentation are advised to familiarize themselves with any such restrictions beforehand.

CD PROJEKT S.A. or any of its affiliates in the capital group ("CD PROJEKT") with regards to any kind of, either sponsored or unsponsored ADR ("alternative depositary receipts") or any other financial instruments of this kind ("Financial Instruments") does not (i) make any warranties, expressed or implied, as to the accuracy, adequacy or completeness or any of the information connected with the Financial Instruments, (ii) support or encourage the creation of any kind of the Financial Instruments. CD PROJEKT does not represent any depository institution, bank or anyone nor should any such entity/person.

CD PROJEKT shall have no responsibility or liability for the Financial Instruments. In case of any question, the holder of any Financial Instruments (as defined above) shall receive all the essential information at the institution issuing such Financial Instruments or any institution supporting such issuance of the Financial Instruments.

