


CD PROJEKT Group Q1 2021 Earnings

31 May 2021

Adam Kiciński // President, Joint CEO

Piotr Nielubowicz // Member of the Board, CFO

Michał Nowakowski // Member of the Board, SVP Business Development





OUR COMMITMENT TO MAKE CYBERPUNK 2077 A LONG-TERM SUCCESS


















CYBERPUNK 2077 STABILITY IMPROVEMENT

PATCH11

FEBRUARY

JANUARY

HOTENALL



HOTFN 1.22

HOTEN 1.22

MARCH

APRIL

PATCH 1.2

MAY



4





THE WITCHER IP PLANS FOR 2021

THE UITCHER MONSTER SLAYER

THE WITCHER: MONSTER SLAYER COMING IN SUMMER 2021

NEXT-GEN EDITION OF THE WITCHER 3: WILD HUNT

THE THE UTTCHERE WILD HUNT








FINANCIAL RESULTS

HOTEL



WILD BLUE

CD PROJEKT GROUP — PROFIT AND LOSS ACCOUNT

	CD PROJE	KT GROUP	RED	GOG		Q1 2021
	Q1 2020	Q1 2021	Q1 2021	Q1 2021	eliminations	vs. Q1 2020
Sales revenues	192 972	197 632	148 523	53 835	-4 726	2%
Revenues from sales of products	137 220	145 868	142 067	2 044	1757	6%
Revenues from sales of services	319	387	992	68	-673	21%
Revenues from sales of goods and materials	55 433	51 377	5 464	51723	-5 810	-7%
Cost of products, services, goods and materials sold	47 491	62 272	27 888	38 889	-4 505	31%
Cost of products and services sold	7 677	23 657	22 670	1 4 3 9	-452	208%
Cost of goods and materials sold	39 814	38 615	5 218	37 450	-4 053	-3%
Gross profit from sales	145 481	135 360	120 635	14 946	-221	-7 %
Operating costs	47 856	92 162	75 738	16 631	-207	93%
Selling costs	34 557	62 077	47 709	14 526	-158	80%
General and administrative costs	11 771	30 112	28 063	2 122	-73	156%
Other costs and revenues	1528	-27	-34	-17	24	-102%
EBIT	97 625	43 198	44 897	-1 685	-14	-56%
Financial revenues less expenses	3 333	-6 147	-5 689	-480	22	-284%
Income tax	8 979	4 564	4 845	-282	1	-49%
Net profit	91 979	32 487	34 363	-1 883	7	-65%

Net profitability

all figures in **PLN** thousands

47.7%

16.4%

23.1%

-3.5%



CD PROJEKT GROUP – ASSETS

ASSETS	31.12.2020	31.03.2021	change	change %
ixed assets	759 999	904 556	144 557	19 %
Expenditures on development projects	406 798	388 833	-17 965	-4%
Other financial assets*	51 588	150 554	98 966	192%
Other fixed assets	301 613	365 169	63 556	21 %
Norking assets	2 130 300	1 982 501	-147 799	-7%
Inventories	6 957	15 902	8 945	129%
Receivables	1 275 813	184 447	-1 091 366	-86%
Other working assets	13 383	10 827	-2 556	-19%
Other financial assets*	106 444	220 090	113 646	107%
Cash and bank deposits*	727 703	1551235	823 532	113%
TOTAL ASSETS	2 890 299	2 887 057	-3 242	0%

*Cash, bank deposits and T-bonds – total

all figures in **PLN** thousands

874 688 1 915 009 1 040 3	321 119 %
----------------------------------	------------------



EQUITY AND LIABILITIES

Equity

Long-term liabilities

- Long-term provisions (sales)

Short-term liabilities

Liabilities

Deferred revenues

Provisions

– Short-term provisions (bonuses)

- Short-term provisions (sales)


- Short-term provisions (Help Me Refund)

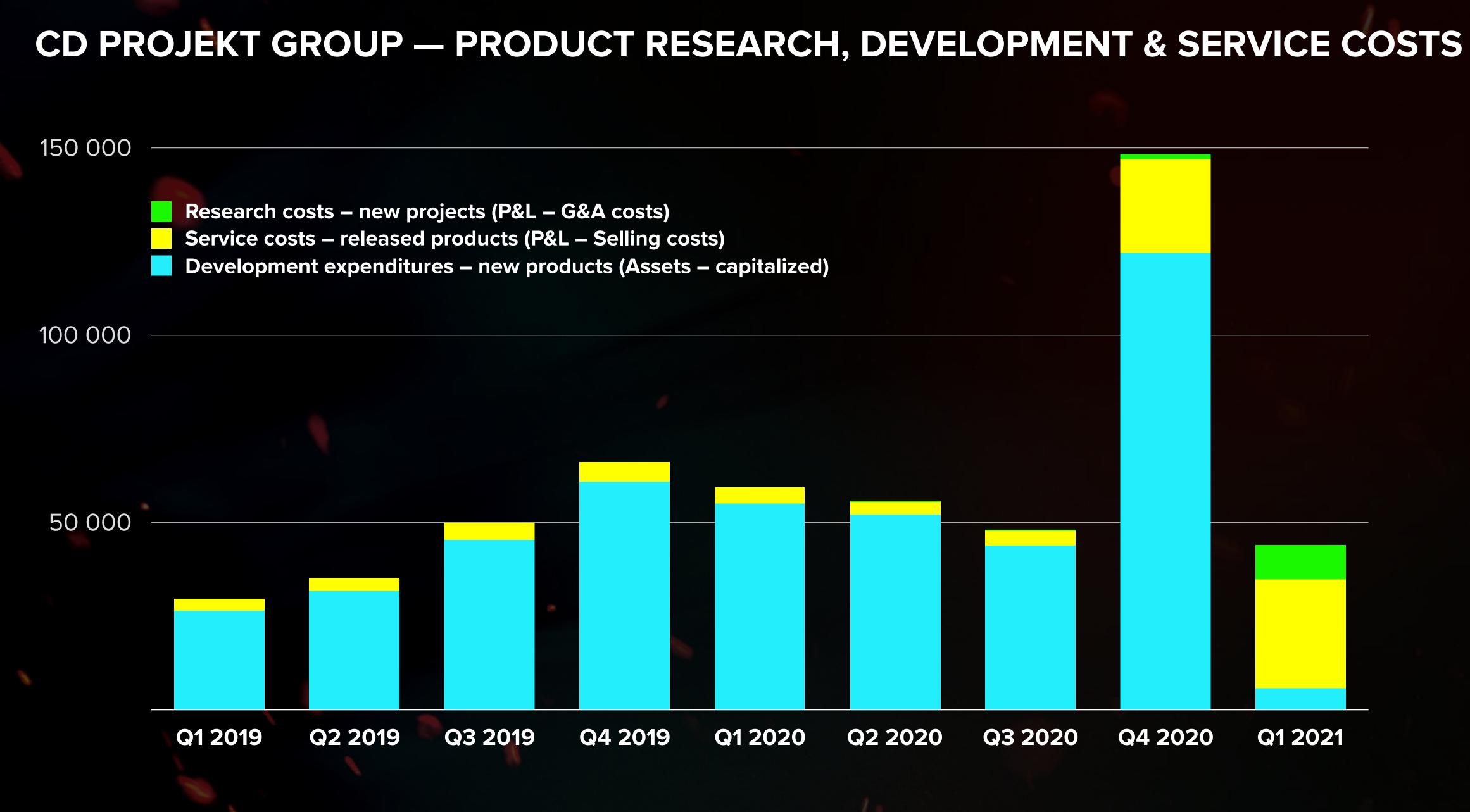
TOTAL EQUITY AND LIABILITIES

all figures in **PLN** thousands


CD PROJEKT GROUP — EQUITY AND LIABILITIES

31.12.2020	31.03.2021	change	change %
2 183 177	2 227 530	44 353	2%
166 153	19 893	-146 260	-88%
145 613		-145 613	
540 969	639 634	98 665	18%
153 253	217 784	64 531	42%
47 758	41 477	-6 281	-13%
339 958	380 373	40 415	12%
256 130	238 589	-17 541	-7%
40 465	128 856	88 391	218 %
8 459	1652	-6 807	-80%
2 890 299	2 887 057	-3 242	0%





all figures in **PLN** thousands



CD PROJEKT GROUP — CASH FLOWS



all figures in **PLN** thousands

1

_



12

TOTAL DIVIDEND: **DVIDEND PER SHARE:** DIVIDEND RECORD DATE: 1 JUNE DVIDEND PAYMENT DATE: 8 JUNE

DIVIDEND PAYMENT APPROVED BY GENERAL MEETING OF CD PROJEKT

503 694 000 PLN 5 PLN









THANK YOU

IR@CDPROJEKT.COM

KAROLINA.GNAS@CDPROJEKT.COM



LEGAL DISCLAIMER

This presentation was created by CD PROJEKT S.A. ("CD PROJEKT").

Data contained in this presentation is valid as of the day of its preparation. Consequently, this presentation will not be subject to changes, updates or modifications to account for events which might occur after this day.

The presentation outlines the activities of CD PROJEKT and the CD PROJEKT Group. It is purely informative in scope and should not be regarded as offering investment advice. Information contained in this presentation must not be construed as assurances, projections or forecasts regarding future accomplishments or earnings of CD PROJEKT or of the CD PROJEKT Group.

Although due diligence was applied in preparing this presentation, it may nevertheless contain ambiguities. Under no circumstances should this presentation be construed as a purchase recommendation, an invitation to subscribe to, or an offer to recommend purchase or subscription to any securities issued by CD PROJEKT.

The recipients of this presentation bear all responsibility for their own analyses and assessments regarding the status of the market as well as the condition and potential future earnings of CD PROJEKT which may be based on information contained herein. CD PROJEKT wishes to advise all parties accessing this presentation that the sole authoritative source of information concerning the Company's earnings, projections, events and indicators is represented by the current and periodic reports published by CD PROJEKT in the course of discharging its reporting obligations under Polish law.

This presentation is not to be circulated in territories and states where public circulation and sharing of information contained herein may be subject to legal restrictions. Parties accessing this presentation are advised to familiarize themselves with any such restrictions beforehand.

