CD PROJEKT GROUP Q1 2024 Earnings

28 MAY 2024

Michał Nowakowski | Joint Chief Executive Officer, Member of the board Piotr Nielubowicz | Chief Financial Officer, Member of the board Adam Kiciński | Chief Strategy Officer, Member of the board







95% positive reviews achieved on May 10th*

			O S	

*from the last 30 days before May 10th

2



Share of monthly positive reviews for



*review bombing linked to the war in Ukraine

Source: Steam

3

	C	y	be		DUr		20		
			5) 2)	10			95	5%	
			57	3					
		\checkmark						9	
 V	R		i i i	ñ		197			
 			<u>.</u>	2	121.1	Uē)	<u></u>		
			<u>s</u>		(e) 		jų į		
	[4]		2						
IV	V	VI	VII VIII 2023	IX X			III IV V 2024		









0.00 €\$

base game FREETRIAL





5 HOURSAVAILABLEOF PLAYTIMEFOR FREE

The second secon

5

) (#) (#)



N O S U B S C R I P T I O N R E Q U I R E D

S X I S

a ia ia a ia ia ia

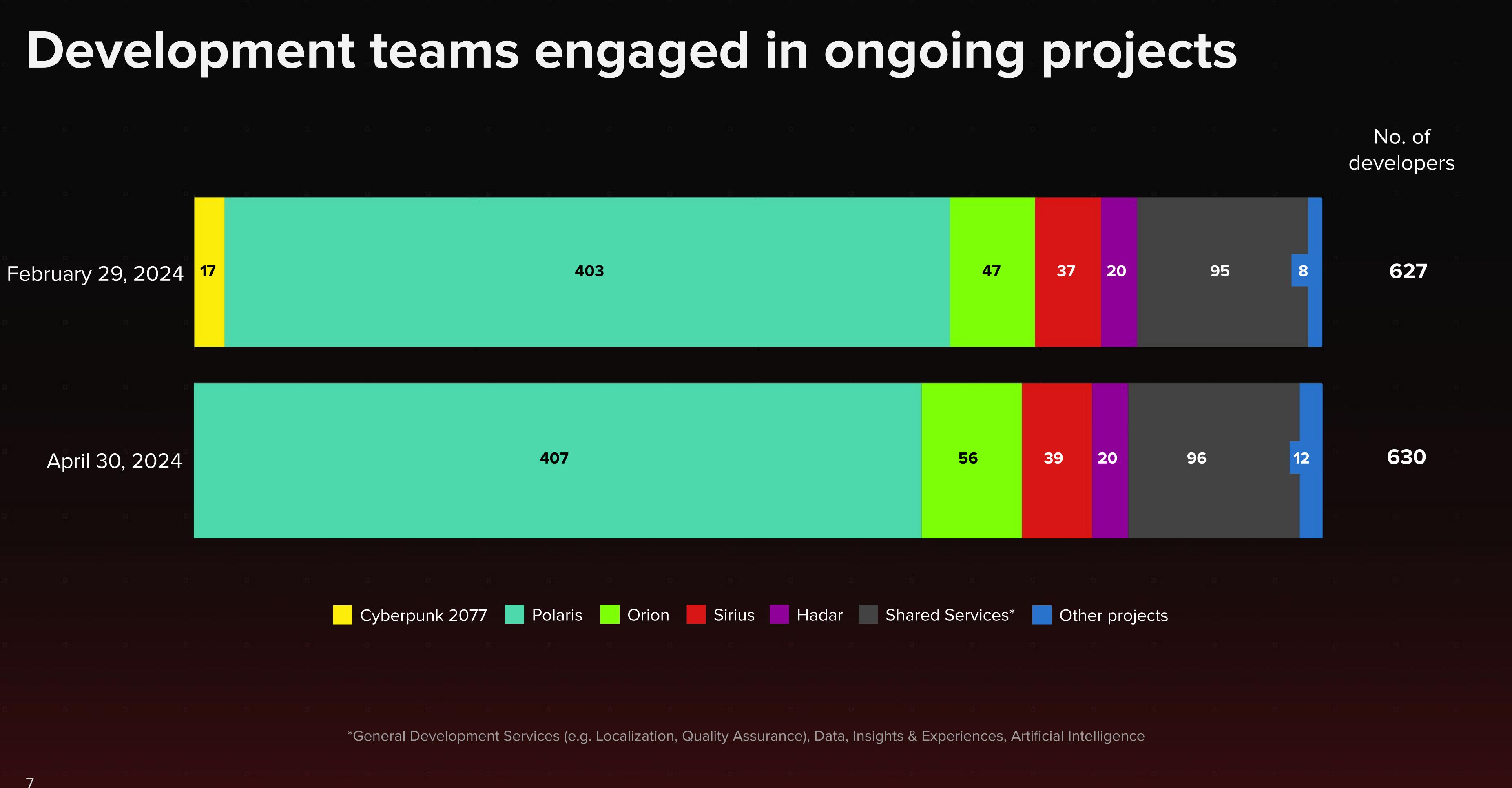
an 100 B (0) (0)

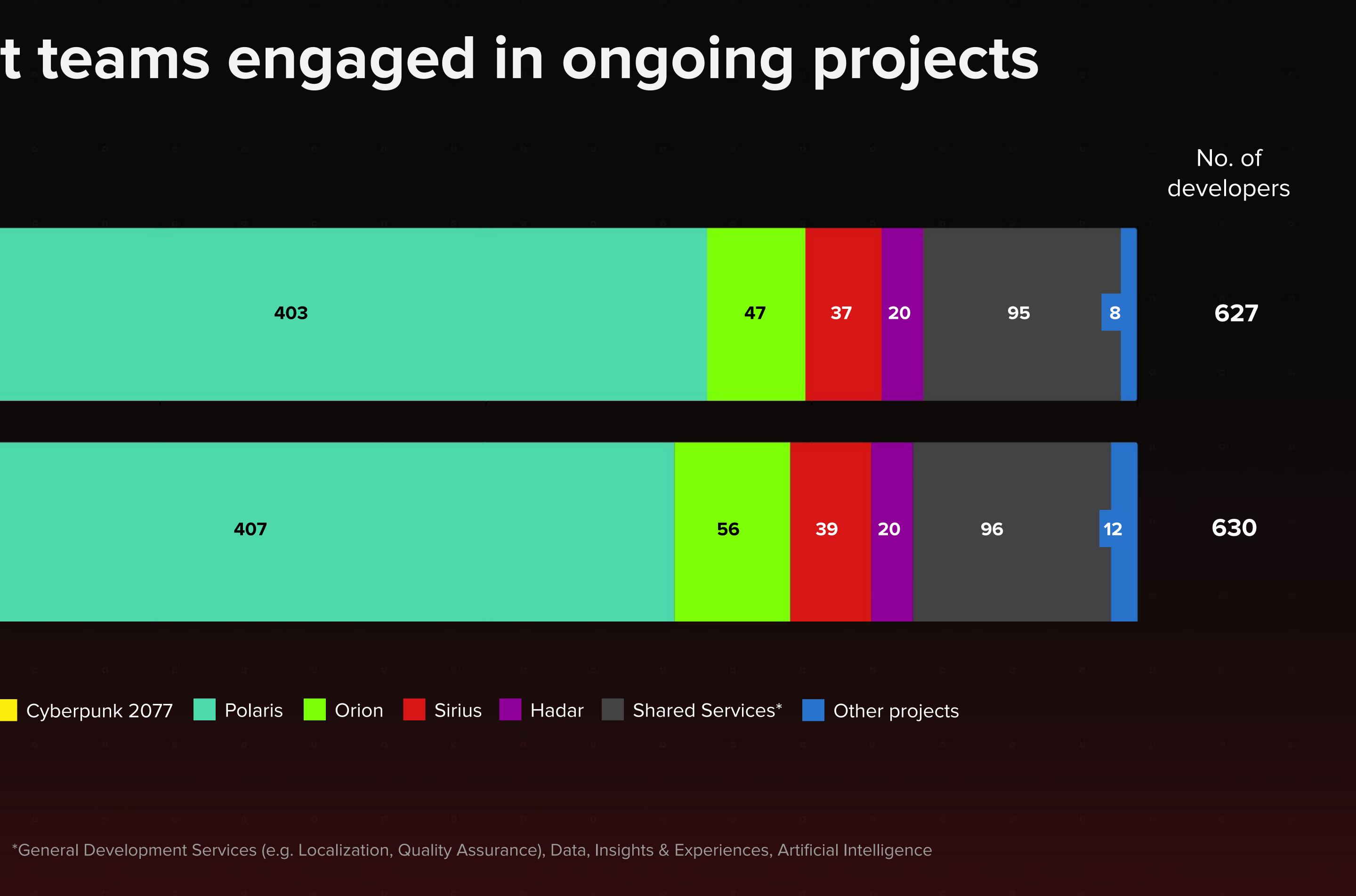




THE WILD HUNT RED KIT







Financial Results OF THE CD PROJEKT GROUP



CD PROJEKT GROUP — Profit and loss account

Sa	es revenue	
	Sales of products and services	
	- CP 2077 + expansion *	
	- The Witcher 1, 2, 3 + expansions *	
	Sales of goods for resale and materials	
Co	st of sales	
	Cost of products and services sold	
	Cost of goods for resale and materials sold	
Gro	oss profit on sales	
Ор	erating costs	
	Selling expenses	
	 Cost of product maintenance 	
	Administrative expenses	
	– Research works costs	
	 Stock based incentive programs 	
	Other operating income less expenses	
	– Project Sirius - impairment/adjustment (balanc	e)
EB		
	Financial income less costs	

Income tax

- Current income tax
- Change of deferred tax calculation

Net profit

9

Net profitability

*estimation

	CD PR	OJEKT GROUP	RED	GOG	eliminations	Q1 2024 vs.	Q1 202
	Q1 2023	Q1 2024	Q1 2024	Q1 2024	Q1 2024	Q1 2023 [PLN]	Q1 202
	174 757	226 785	187 238	44 234	-4 687	52 028	
	131 023	186 219	184 341	102	1776	55 196	
	75 396	146 235	144 524			70 839	
	48 065	28 226	28 061			-19 840	
	43 734	40 566	2 897	44 132	-6 463	-3 168	
	54 252	62 053	34 644	32 188	-4 779	7 801	
	21858	31 631	31 771		-140	9 773	
	32 394	30 422	2 873	32 188	-4 639	-1 972	
	120 505	164 732	152 594	12 046	92	44 227	
	49 480	83 436	71 451	11 945	40	33 956	
	39 048	31 2 2 9	21 4 8 7	9 788	-46	-7 819	
	11 663	5 814	5 814			-5 849	
	30 328	54 359	52 183	2 167	9	24 031	
	1430	20 643	20 643			19 213	1.
	1 159	4 083	3 949	134		2 924	•
	19 896	2 152	2 219	10	-77	-17 744	
e)	18 786					-18 786	_
	71 025	81 296	81 143	101	52	10 271	
	8 825	15 894	15 845	16	33	7 069	
	10 450	-2 872	-2 950	79	-1	-13 322	-
	12 681	13 629	13 346	283		948	
	-2 231	-16 501	-16 296	-205	-1	-14 270	(
	69 400	100 062	99 938	38	86	30 662	
	39.7 %	44.1%	53.4%	0.1%			



CD PROJEKT GROUP – assets

Assets

Non-current assets

Expenditure on development projects

- New development during Q1 2024

– Depreciation during Q12024

Other financial assets *

Property, plant and equipment, investment prop

Deferred tax assets

Other non-current assets

Current assets

Trade receivables

Other financial assets *

Cash and bank deposits *

Other current assets

Total assets

*Cash, bank deposits and bonds – total

			31.12.2	2023	
	Me.		1450	685	10
			527	7 182	

455 907				
217 283			erties	ope
43 433				
206 880				
1 162 815				
193 520				
362 719				
516 259				
90 317				
2 613 500				

1309459

All figures in PLN thousands

change %	le	chan		81.03.2024	
19	3	21 0		1 471 688	
59	82	28 0		555 264	
	85	54 5			
	53	-26 4			
-99	88	-38 8		417 019	
89	95	17 5		234 878	
38%)2	16 5		59 935	
-19	88	-2 2		204 593	
89	6	88 7		1 251 531	
-55%	35	-105 4		88 035	
179	0	63 3		426 029	
209	80	104 4		620 739	
299	11	26 4		116 728	
4%	9	109 7		2 723 219	
10 9	0	136 6		1 446 129	

 %

 %

 %

 %

 %

 %

 %

 %

 %

 %

 %

 %

 %

 %

 %

 %

 %

 %

 %

 %

 %

 %

 %

 %

 %

 %

 %

 %

 %

 %

 %

 %

 %

 %

 %

 %

 %

 %

 %

 %

 %

 %

 %

 %

 %

 %

 %

 %

 %

 %

 %

 %

 %

 %

 %

 %

 <td

1% 3% 5% 7%

%

CD PROJEKT GROUP – equity and liabilities

Equity an	d liabi	lities	(8);	25	55	j.a
Equity						
Liabilities		11	(9 7)		R	(Ø
Liabil	ities					
Defer	red ind	come				
Provis	sions					


Total liabilities and equity

D III (D) III (D) III (D) III (D)

(1) (B)	31.12.2023	101	(3)	c	(4)	(F)
	2 403 223					
	210 277					
	103 914					
	15 485					
	90 878					

2 613 500

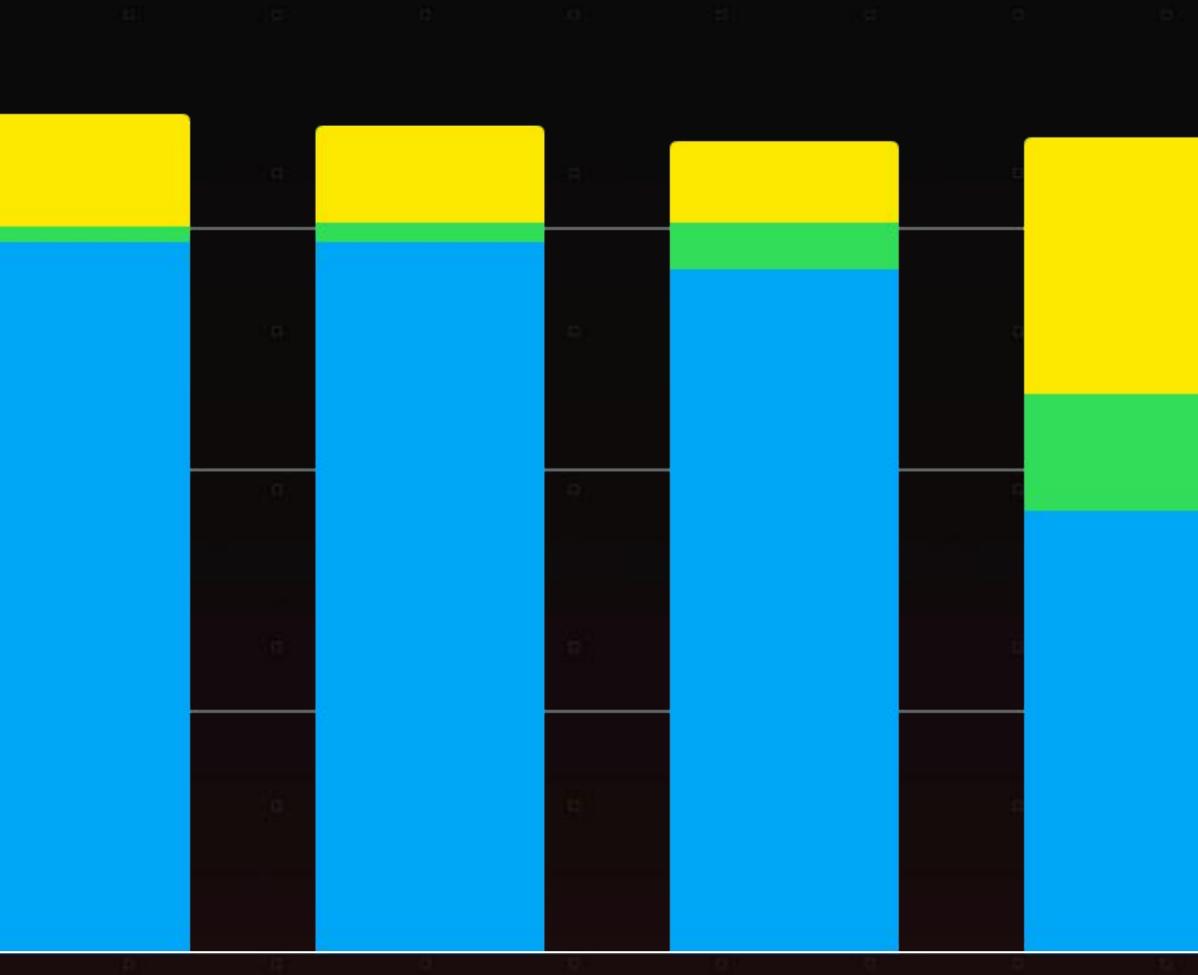
change %	change	31.03.2024
4%	103 862	2 507 085
3%	5 857	216 134
-89	-8 043	95 871
-39	-454	15 031
16 %	14 354	105 232
49	109 719	2 723 219



CD PROJEKT RED Research, development & product maintenance costs

			100 000		9
			75 000	(f)	
				я.	
			50 000	1	
			25 000	1	
				e)	
			0		2

12



2023 Q1
 2023 Q2
 2023 Q3
 2023 Q4
 Cost of product maintenance - released products (P&L - S
 Research works costs - new projects (P&L - G&A of Development expenditures - new products (Assets - cate)

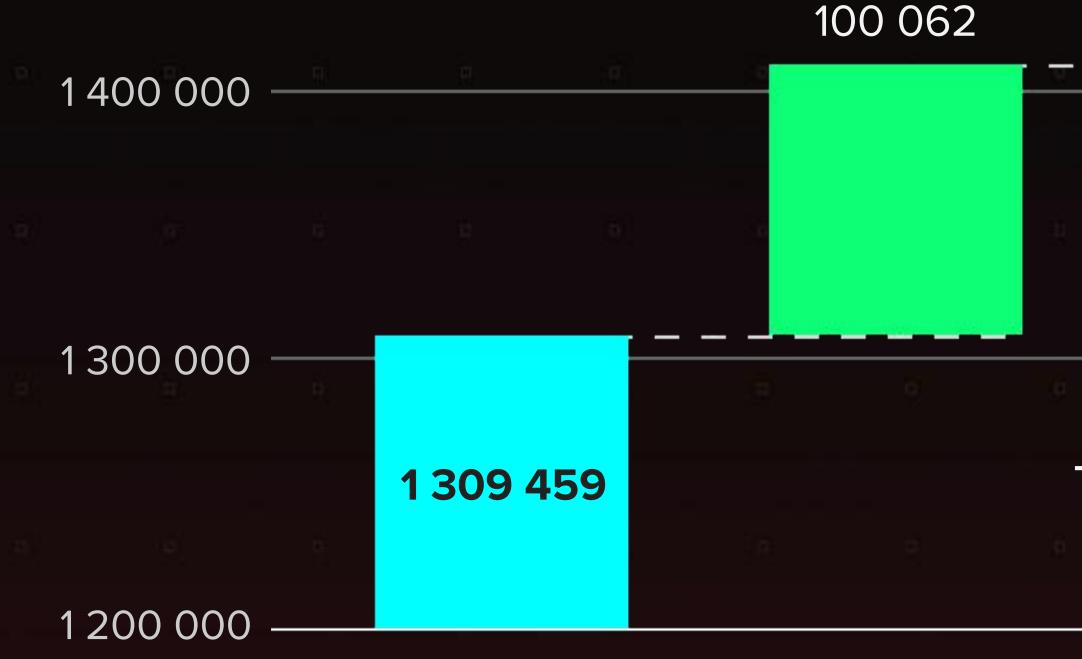
All figures in PLN thousands

S						
		5)	(1)			
	17.					
				T		
Q4		2024 Q1	9			
COS	lling co sts) italised					

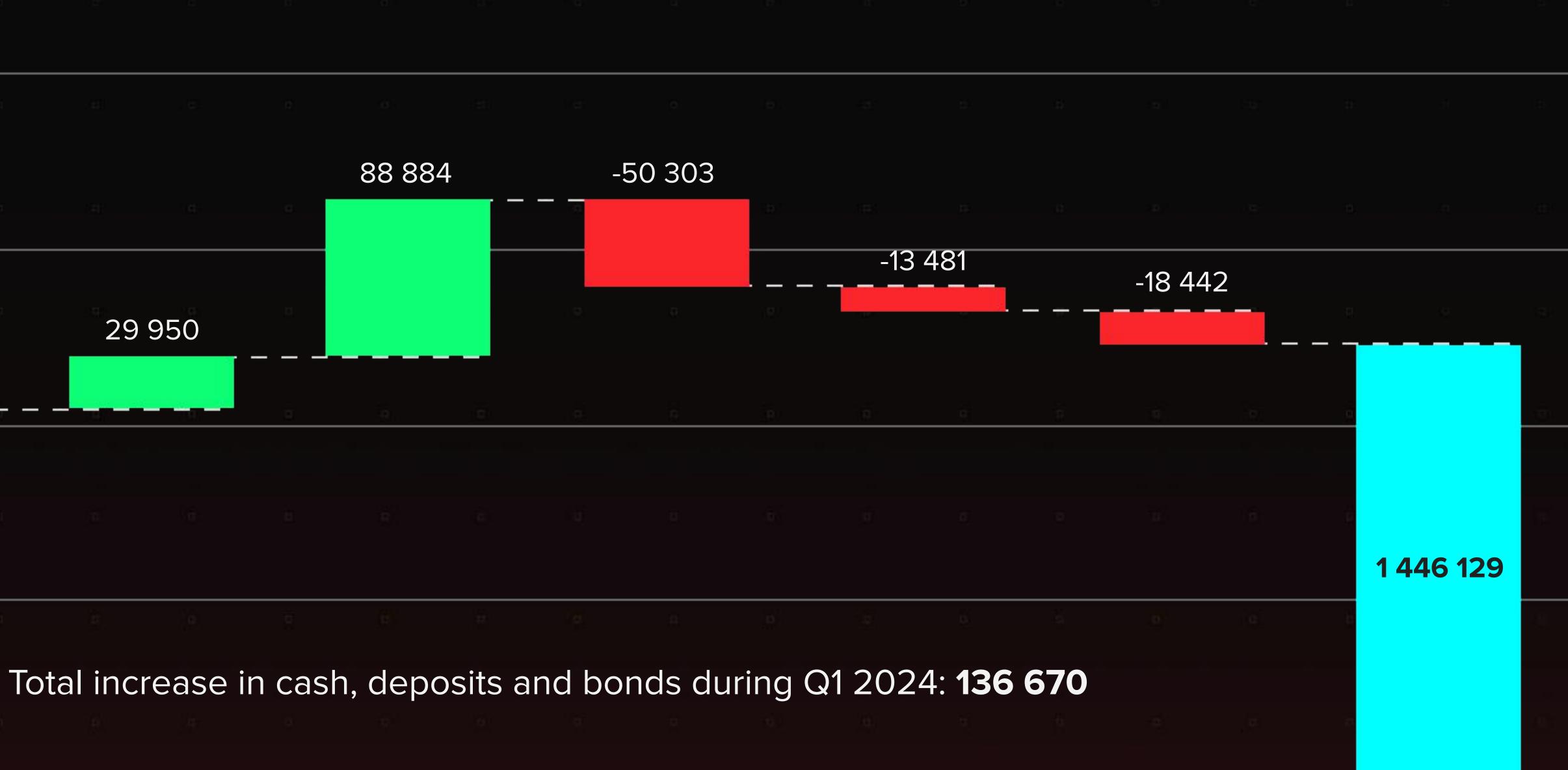
CD PROJEKT GROUP Changes in cash, deposits & bonds

1600000

1500000



Cash, deposits and Net profit bonds 01.01.2024 for the period



Depreciation and amortization

Change in receivables, liabilities, provisions Expenditure on development projects

All figures in PLN thousands

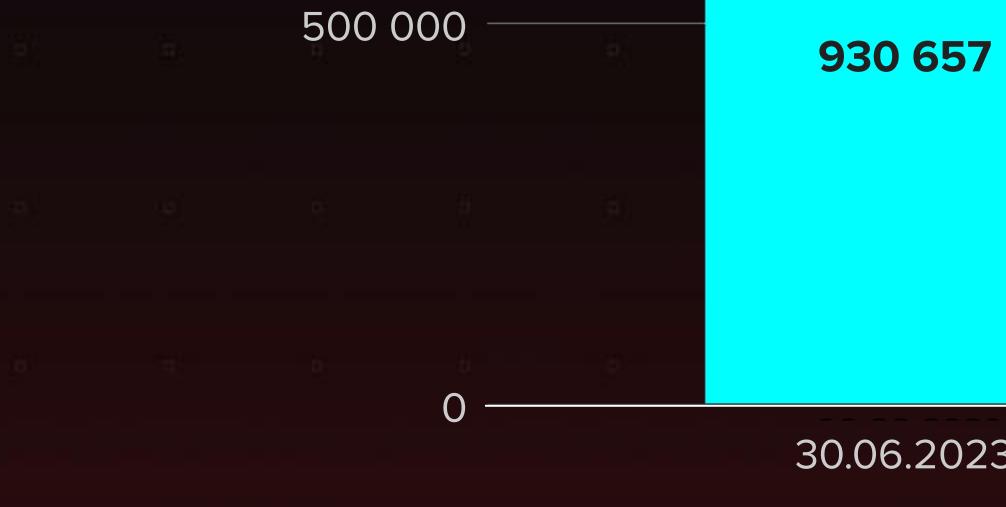
		-		 	
	65				

Acquisition of intangible and tangible assets

Other (cumulated) Cash, deposits and bonds 31.03.2024

CD PROJEKT GROUP Changes in cash, deposits & bonds

	1 500 00)0 ——	1.12	-10	50
	1 000 00	00			



30.06.2023

14

+55% +515m PLN

1 014 652

1 309 459

30.09.2023

31.12.2023

All figures in PLN thousands

	8		1.00			
1122				Π.	- -	
		1 446 129				

31.03.2024



Thank you

ir@cdprojekt.com karolina.gnas@cdprojekt.com



Legal Disclaimer

This presentation was created by CD PROJEKT S.A. ("CD PROJEKT").

Data contained in this presentation is valid as of the day of its preparation. Consequently, this presentation will not be subject to changes, updates or modifications to account for events which might occur after this day.

The presentation outlines the activities of CD PROJEKT and the CD PROJEKT Group. It is purely informative in scope and should not be regarded as offering investment advice. Information contained in this presentation must not be construed as assurances, projections or forecasts regarding future accomplishments or earnings of CD PROJEKT or of the CD PROJEKT Group.

Although due diligence was applied in preparing this presentation, it may nevertheless contain ambiguities. Under no circumstances should this presentation be construed as a purchase recommendation, an invitation to subscribe to, or an offer to recommend purchase or subscription to any securities issued by CD PROJEKT.

The recipients of this presentation bear all responsibility for their own analyses and assessments regarding the status of the market as well as the condition and potential future earnings of CD PROJEKT which may be based on information contained herein. CD PROJEKT wishes to advise all parties accessing this presentation that the sole authoritative source of information concerning the Company's earnings, projections, events and indicators is represented by the current and periodic reports published by CD PROJEKT in the course of discharging its reporting obligations under Polish law.

This presentation is not to be circulated in territories and states where public circulation and sharing of information contained herein may be subject to legal restrictions. Parties accessing this presentation are advised to familiarize themselves with any such restrictions beforehand.

CD PROJEKT S.A. or any of its affiliates in the capital group ("CD PROJEKT") with regards to any kind of, either sponsored or unsponsored ADR ("alternative depositary receipts") or any other financial instruments of this kind ("Financial Instruments") does not (i) make any warranties, expressed or implied, as to the accuracy, adequacy or completeness or any of the information connected with the Financial Instruments, (ii) support or encourage the creation of any kind of the Financial Instruments. CD PROJEKT does not represent any depository institution, bank or anyone nor should any such entity/person.

CD PROJEKT shall have no responsibility or liability for the Financial Instruments. In case of any question, the holder of any Financial Instruments (as defined above) shall receive all the essential information at the institution issuing such Financial Instruments or any institution supporting such issuance of the Financial Instruments.

