CD PROJEKT GROUP FY 2023 Earnings

28 MARCH 2024

Michał Nowakowski Joint Chief Executive Officer, Member of the board Piotr Nielubowicz Chief FINANCIAL OFFICER, MEMBER OF THE BOARD Adam Kiciński Chief Strategy Officer, Member of the board





ULTIMATE EDITION














Sales of Cyberpunk 2077 and Phantom Liberty



Revenue from Cyberpunk 2077 and Phantom Liberty

5

bcoming projects

Our pipeline

ΤΗΕ

UTCHER



Developed by: CD PROJEKT RED





Polaris

Sirius

Developed by: **The Molasses Flood** Supported by: CD PROJEKT RED

Project stage: **Pre-production**

Project stage: **Pre-production**

Orion

Developed by: CD PROJEKT RED

Project stage: Concept

Hadar

Developed by: CD PROJEKT RED Project stage: IP concept phase

The Witcher Remake

Developed by: **Fool's Theory**

Supported by: CD PROJEKT RED

Project stage: Concept

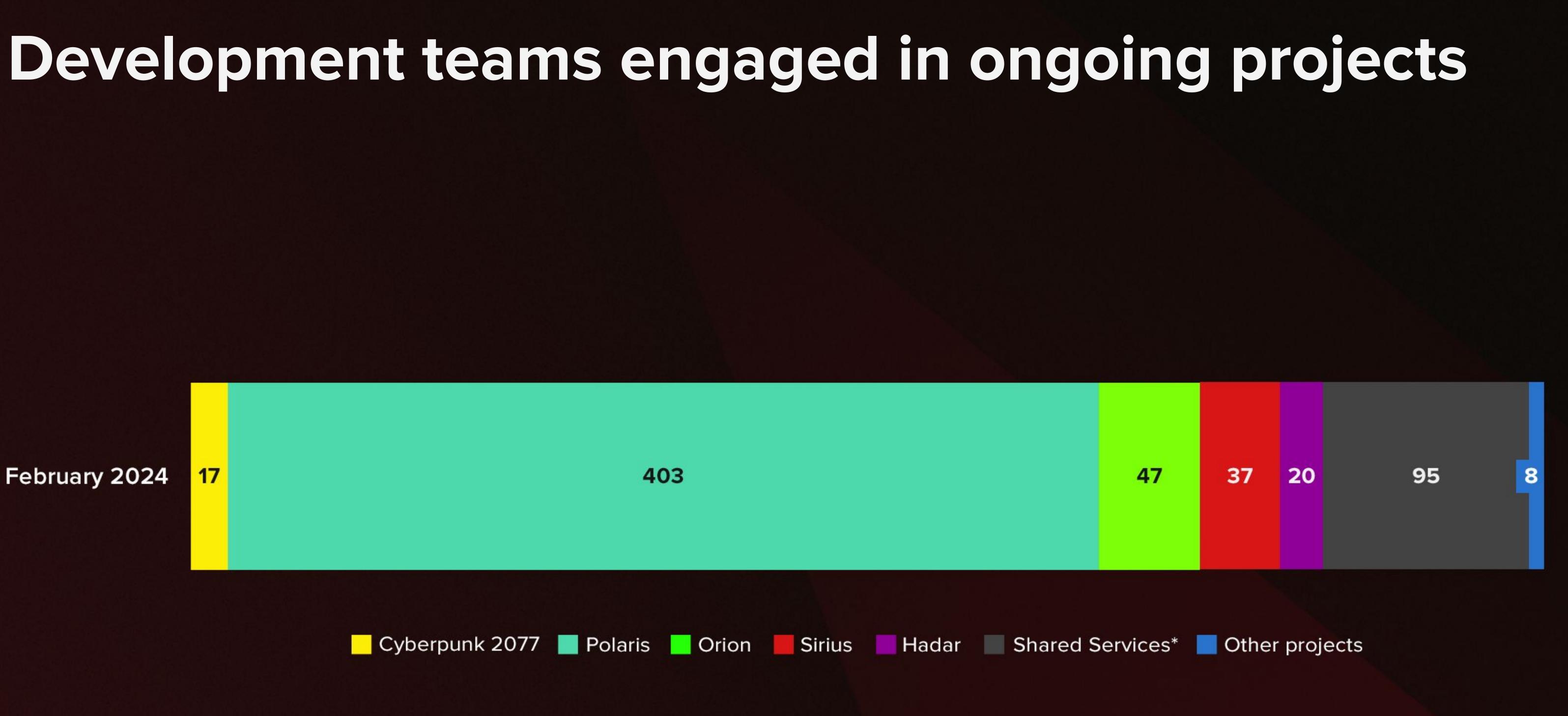




29 February 2024



*General Development Services (e.g. Localization, Quality Assurance), Data, Insights & Experiences, Artificial Intelligence



No. of developers 627



Financial Results OF THE CD PROJEKT GROUP

and the second second

St. M



CD PROJEKT GROUP — **Profit and loss account**

Sales revenue

Sales of products and services

- CP 2077 + expansion *

– The Witcher 1, 2, 3 + expansions *

Sales of goods for resale and materials

Cost of sales

Cost of products and services sold

Cost of goods for resale and materials sold

Gross profit on sales

Operating costs

Selling expenses

– CP IP publishing costs

Administrative expenses

- Stock based incentive programs
- Research phase costs

Other operating income less expenses

- Project Sirius - impairment/adjustment (balance)

EBIT

Financial income less costs

- Spokko shares write-off due to merger

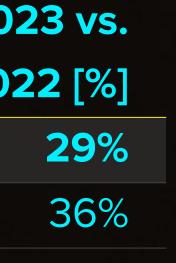
Income tax

Net profit

Net profitability

	CD PRC	OJEKT GROUP	RED
	2022	2023	2023
	952 576	1 230 199	1 037 873
	769 459	1043 446	1024 559
	469 338	852 097	835 213
	208 163	158 774	157 896
	183 117	186 753	13 314
	243 974	380 567	254 972
	111 562	239 760	239 914
	132 412	140 807	15 058
	708 602	849 632	782 901
	331 915	380 592	325 446
	189 551	243 796	198 832
	47 421	<i>115 762</i>	<i>115 762</i>
	108 995	166 507	158 381
	4 274	16 776	16 642
	4 593	20 002	20 002
	-33 369	29 711	31767
<i>?)</i>	-33 375	18 786	18 786
	376 687	469 040	457 455
	15 838	69 452	69 300
	-27 271	27 271	27 271
	46 034	57 387	56 007
	346 491	481 105	470 748
	36.4%	39.1%	45.4%

20	2023 vs.	eliminations	GOG
202	2022 [PLN]	2023	2023
	277 623	-42 643	234 969
	273 987	18 007	880
	3 636	-60 650	234 089
	136 593	-42 541	168 136
	128 198	-158	4
	8 3 9 5	-42 383	168 132
	141 030	-102	66 833
	48 677	-99	55 245
	54 245	-99	45 063
	68 341		
	57 512	-238	8 364
	12 502		134
	15 409		
	63 080	-238	-1 818
	52 161		
	92 353	-3	11 588
	53 614	165	-13
	54 542		
	11 353	60	1320
	134 614	102	10 255
			4.4%



2% **56%** 115% 6% 20% 15% 29% 144% 53% 293% 335% -189% -156% 25% 339% -200% 25% 39%

CD PROJEKT GROUP Revenues

2 500 000

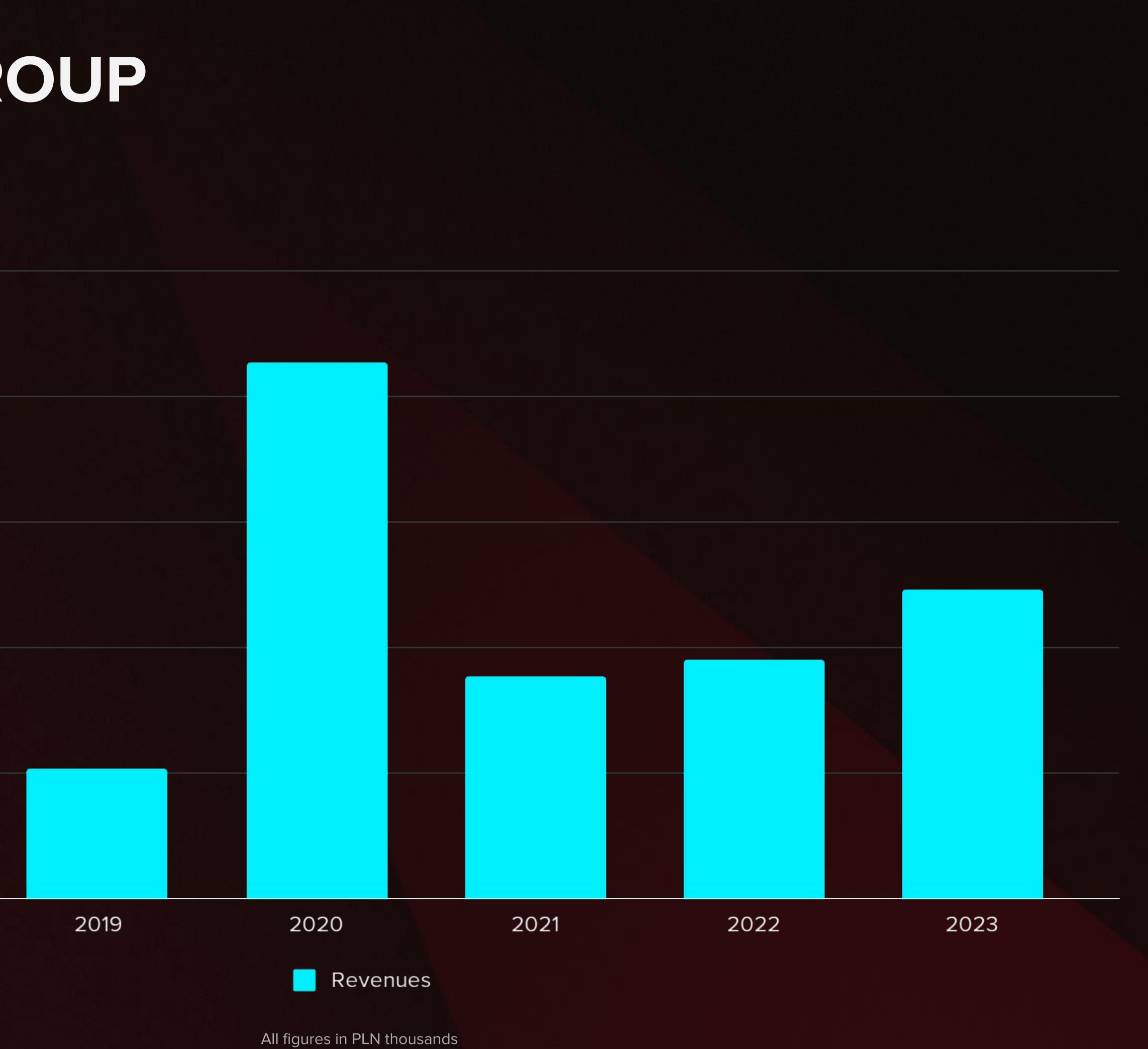
2 000 000

1500 000

1000 000

500 000

2018



CD PROJEKT GROUP Net profit vs. costs and expenses

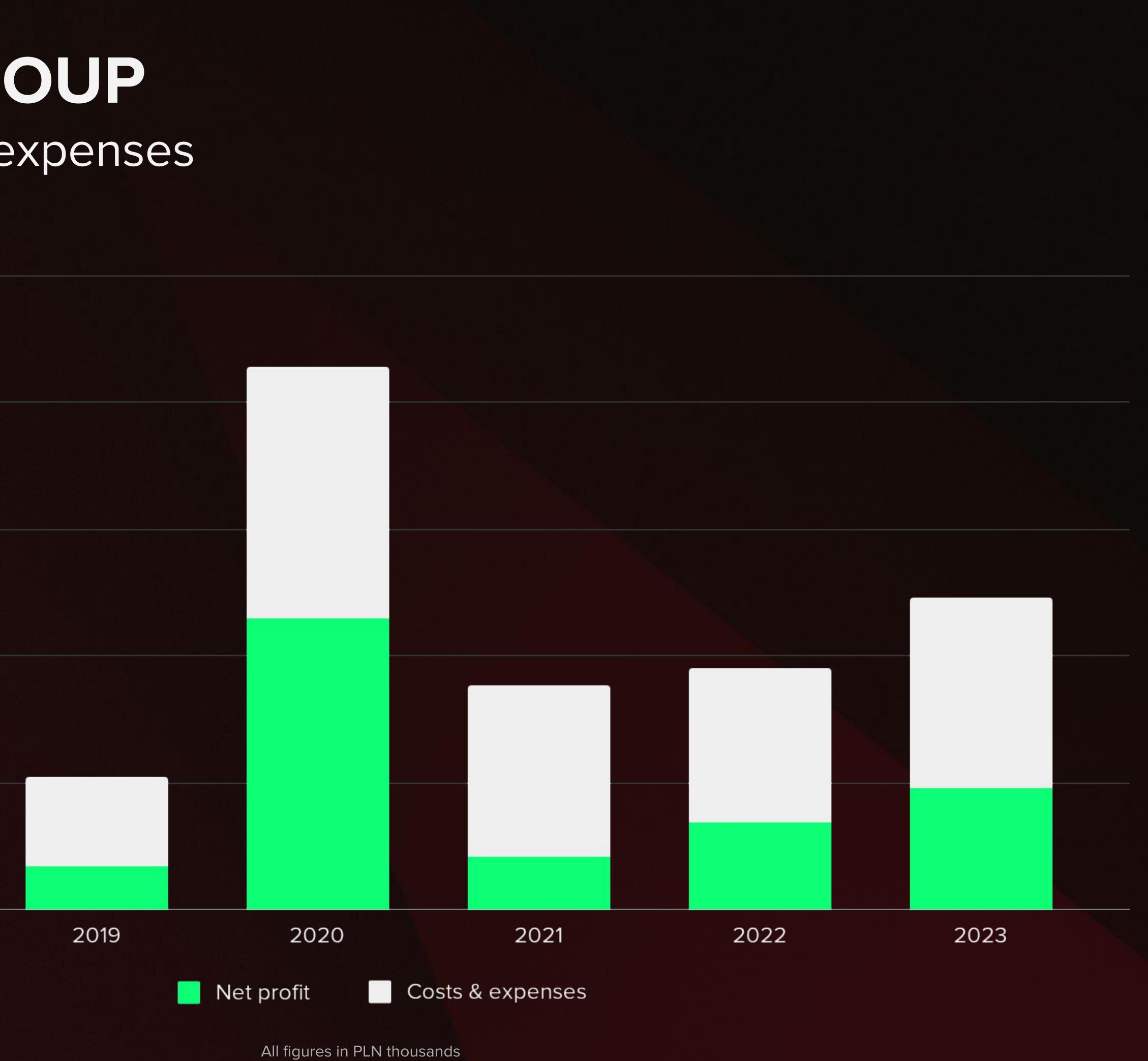
2 500 000

2 000 000

1500 000

1000 000

500 000



BOARD RECOMMENDATION CONCERNING DIVIDEND PAYOUT

99 910 510 PLN - TOTAL DIVIDEND 1 PLN - DPS



CD PROJEKT GROUP – assets

Assets

Non-current assets

Expenditure on development projects

– New development during 2023

– Depreciation during 2023

– Project Sirius - impairment adjustment (ba

Other financial assets *

Property, plant and equipment, investment pro

Deferred tax assets

Other non-current assets

Current assets

Trade receivables

Other financial assets *

Cash and bank deposits *


Other current assets

Total assets

*Cash, bank deposits and T-bonds – total

	31.12.2022	
	1 122 185	
	475 169	
alance)		
	207 437	
operties	187 812	
	53 102	
	198 665	
	1 154 146	
	165 290	
	279 515	
	615 157	
	94 184	
	2 276 331	
	1091005	

31.12.2023	change	change S
1 450 623	328 438	29 9
527 182	52 013	11
	264 784	
	-231 557	
	18 786	
455 907	248 470	120
217 283	29 471	16
43 371	-9 731	-18
206 880	8 215	4
1 162 815	8 669	19
193 520	28 230	179
362 719	83 204	30
516 259	-98 898	-16
90 317	-3 867	-4
2 613 438	337 107	159
1309459	218 454	202



CD PROJEKT GROUP – equity and liabilities

Equity and liabilities

Equity

Liabilities

Liabilities


Deferred income

Provisions

Total liabilities and equity

31.12.2022
2 031 466
244 865
115 560
26 094
103 211
2 276 331

change 9	change	31.12.2023
18 9	372 024	2 403 490
-14 9	-34 917	209 948
-105	-11 646	103 914
-419	-10 609	15 485
-129	-12 662	90 549
159	337 107	2 613 438



CD PROJEKT RED Product research, development & service costs

400 000

300 000

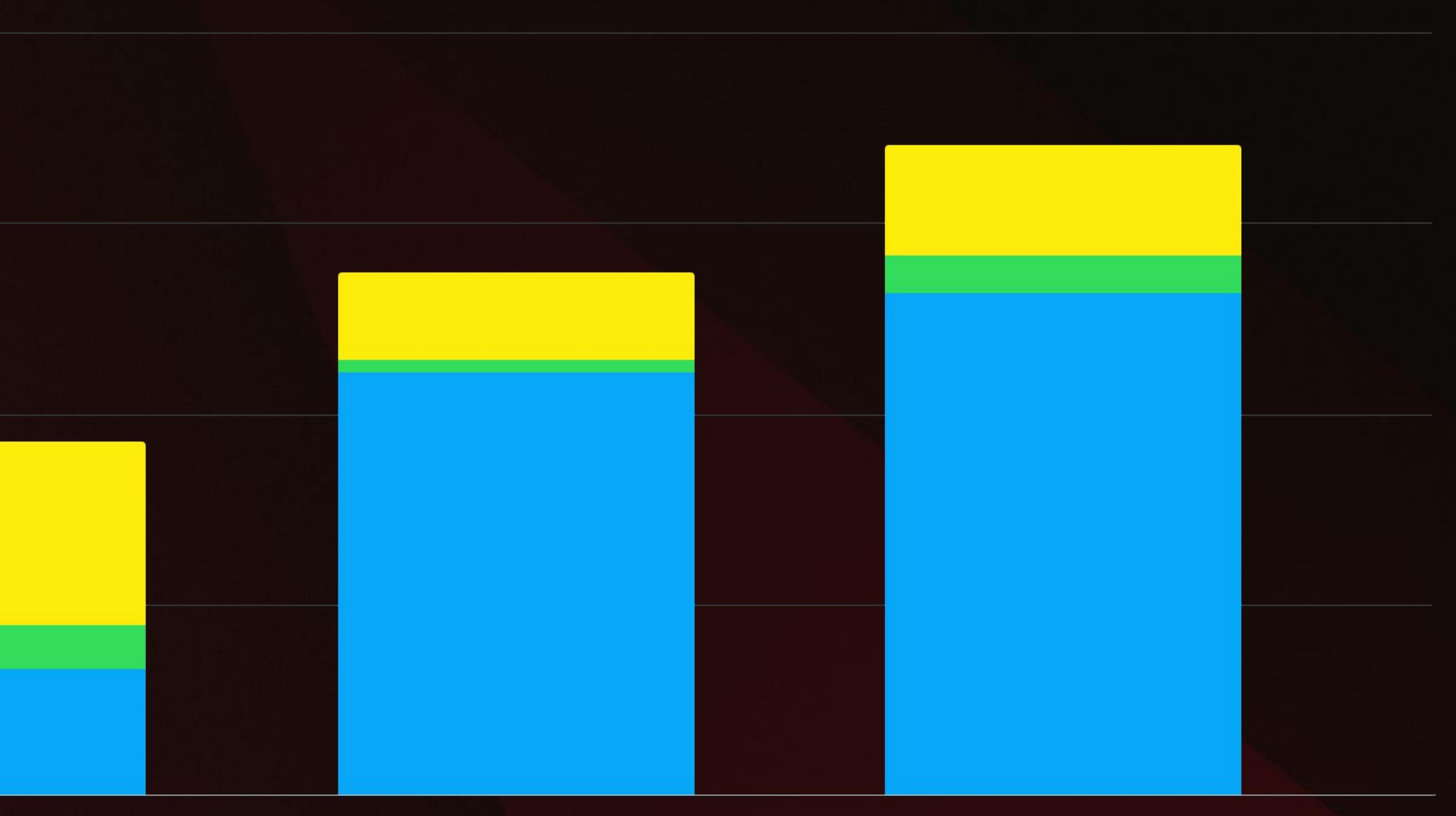
200 000

100 000

2021 2022

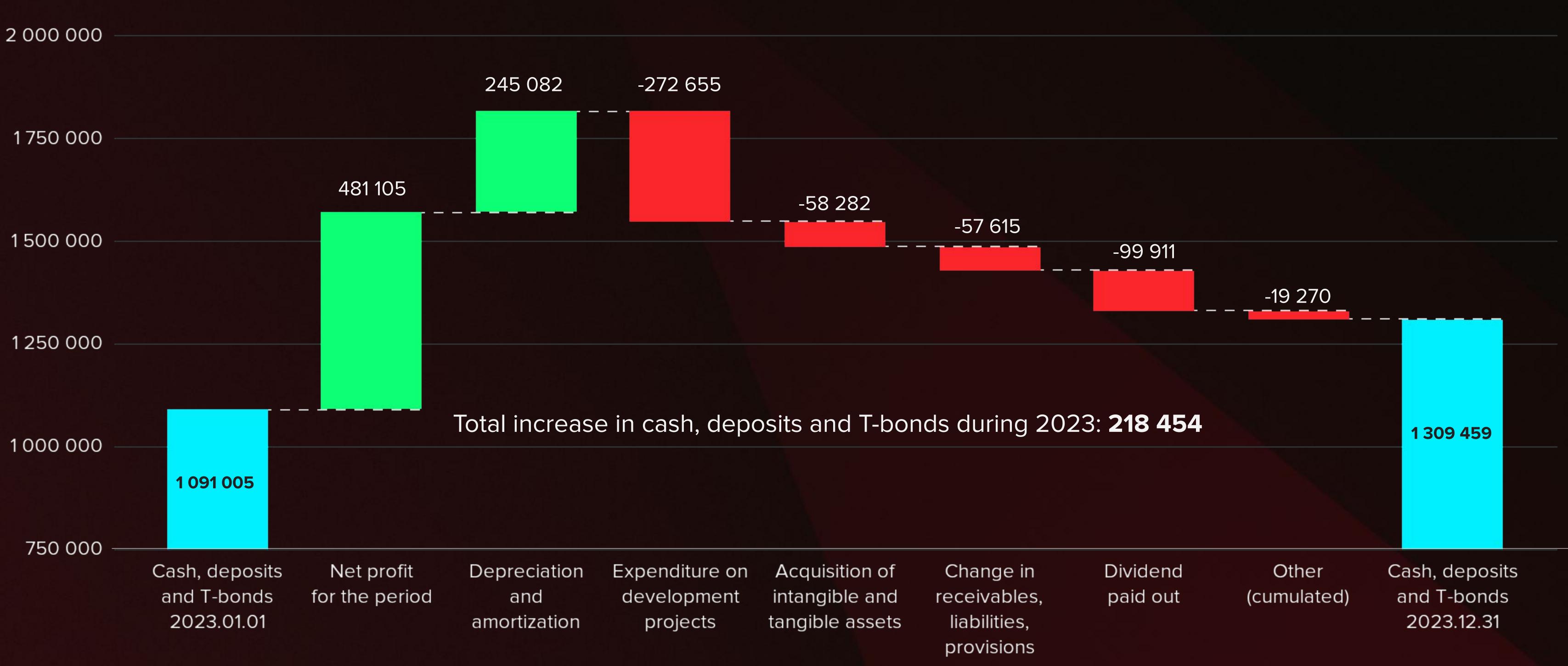
🗧 Service costs - released products (P&L - Selling costs) 🛛 🧧 Research phase costs - new projects (P&L - G&A costs) Development expenditures - new products (assets - capitalised); 2022 one-time outsourcing expenses related to Edgerunners and W3NG eliminated







CD PROJEKT GROUP Changes in cash, deposits & T-bonds





Thank you

ir@cdprojekt.com karolina.gnas@cdprojekt.com



Legal Disclaimer

This presentation was created by CD PROJEKT S.A. ("CD PROJEKT").

Data contained in this presentation is valid as of the day of its preparation. Consequently, this presentation will not be subject to changes, updates or modifications to account for events which might occur after this day.

The presentation outlines the activities of CD PROJEKT and the CD PROJEKT Group. It is purely informative in scope and should not be regarded as offering investment advice. Information contained in this presentation must not be construed as assurances, projections or forecasts regarding future accomplishments or earnings of CD PROJEKT or of the CD PROJEKT Group.

Although due diligence was applied in preparing this presentation, it may nevertheless contain ambiguities. Under no circumstances should this presentation be construed as a purchase recommendation, an invitation to subscribe to, or an offer to recommend purchase or subscription to any securities issued by CD PROJEKT.

The recipients of this presentation bear all responsibility for their own analyses and assessments regarding the status of the market as well as the condition and potential future earnings of CD PROJEKT which may be based on information contained herein. CD PROJEKT wishes to advise all parties accessing this presentation that the sole authoritative source of information concerning the Company's earnings, projections, events and indicators is represented by the current and periodic reports published by CD PROJEKT in the course of discharging its reporting obligations under Polish law.

This presentation is not to be circulated in territories and states where public circulation and sharing of information contained herein may be subject to legal restrictions. Parties accessing this presentation are advised to familiarize themselves with any such restrictions beforehand.

CD PROJEKT S.A. or any of its affiliates in the capital group ("CD PROJEKT") with regards to any kind of, either sponsored or unsponsored ADR ("alternative depositary receipts") or any other financial instruments of this kind ("Financial Instruments") does not (i) make any warranties, expressed or implied, as to the accuracy, adequacy or completeness or any of the information connected with the Financial Instruments, (ii) support or encourage the creation of any kind of the Financial Instruments. CD PROJEKT does not represent any depository institution, bank or anyone nor should any such entity/person.

CD PROJEKT shall have no responsibility or liability for the Financial Instruments. In case of any question, the holder of any Financial Instruments (as defined above) shall receive all the essential information at the institution issuing such Financial Instruments or any institution supporting such issuance of the Financial Instruments.