







FOR 4 CONSECUTIVE WEEKS SINCE RELEASE





AVG AUDIENCE SCORE

96%

ROTTEN TOMATOES



OCTOBER 2022: STRATEGY UPDATE LONG-TERM PRODUCT OUTLOOK

THE
UITCHER

Sirius

(by The Molasses Flood)

New Witcher trilogy
(by CD PROJEKT RED)

Canis Majoris (by 3rd Party)



Phantom Liberty

(CP77 expansion by CD PROJEKT RED)

Orion
(by CD PROJEKT RED)



New IP


Hadar (by CD PROJEKT RED)







DEVELOPMENT TEAMS ENGAGED IN ONGOING PROJECTS



- Support for Cyberpunk 2077 + next-gen version
- GWENT-related projects
- SPOKKO
- Phantom Liberty CP expansion
- Other projects*
- The new Witcher game Polaris
- The Molasses Flood project Sirius
- W3 next-gen version

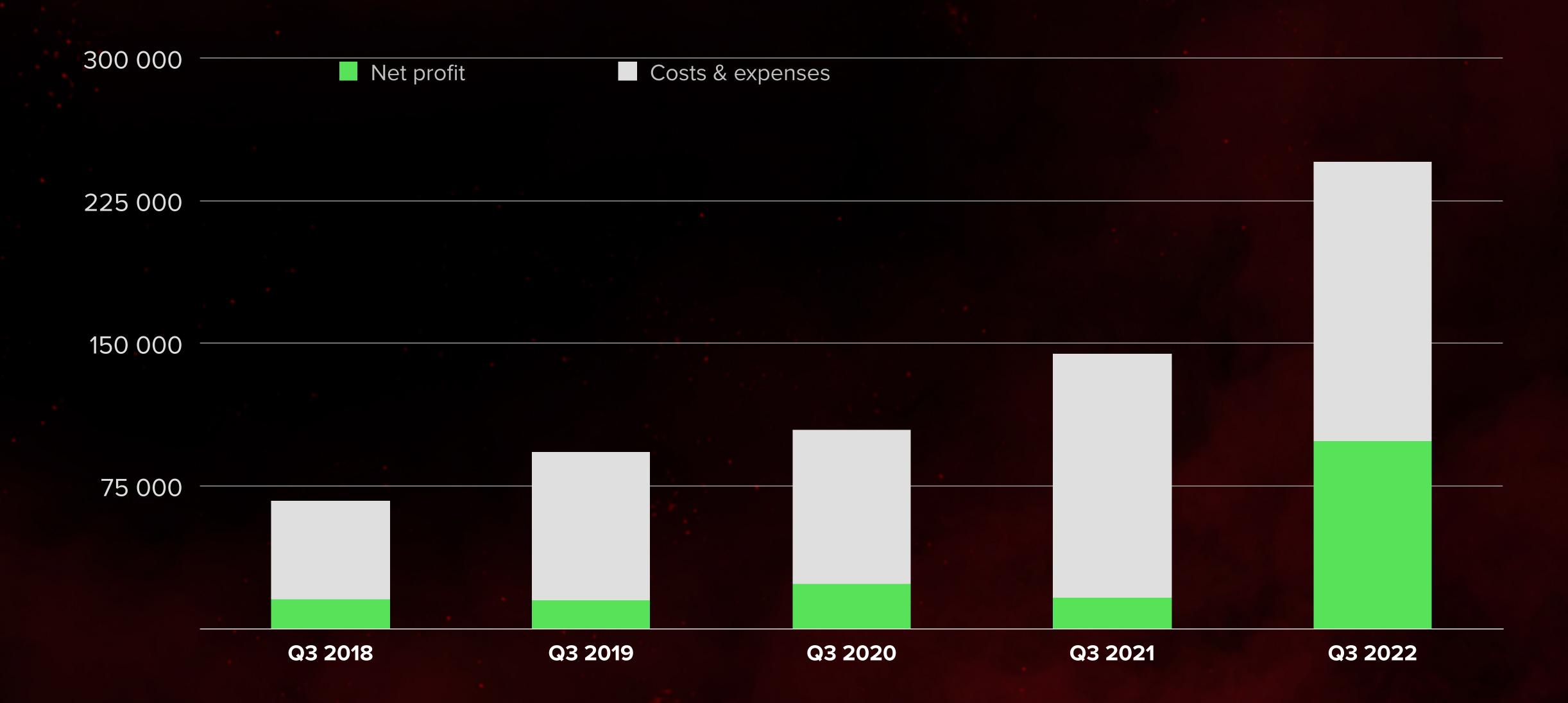




CD PROJEKT GROUP — PROFIT AND LOSS ACCOUNT

	CD PROJ	CD PROJEKT Group		GOG	Q3 2022	
	Q3 2021	Q3 2022	Q3 2022	Q3 2022	eliminations	VS. Q3 2021
Sales revenue	144 463	245 514	205 157	44 022	-3 665	70%
Sales of products	104 262	203 189	201 745	0	1 444	95%
Sales of services	420	308	576	68	-336	-27%
Sales of goods for resale and materials	39 781	42 017	2 836	43 954	-4 773	6%
Cost of sales	52 927	79 200	50 916	31 672	-3 388	50%
Cost of products and services sold	23 217	48 602	48 657	4	-59	109%
Cost of goods for resale and materials sold	29 710	30 598	2 259	31 668	-3 329	3%
Gross profit on sales	91 536	166 314	154 241	12 350	-277	82%
Operating costs	75 904	69 219	59 591	9 915	-287	-9%
Selling expenses	55 322	54 379	44 304	10 387	-312	-2%
Administrative expenses	23 231	17 867	16 285	1 611	-29	-23%
Other operating income less expenses	2 649	3 027	998	2 083	-54	14%
EBIT	15 632	97 095	94 650	2 435	10	521%
Financial income less costs	768	14 943	15 739	-811	15	
Income tax	58	13 334	13 012	318	4	
Net profit	16 342	98 704	97 377	1306	21	504%
Net profitability	11.3%	40.2%	47.5%	3.0%		

CD PROJEKT GROUP REVENUES — PROFIT VS. COSTS AND EXPENSES



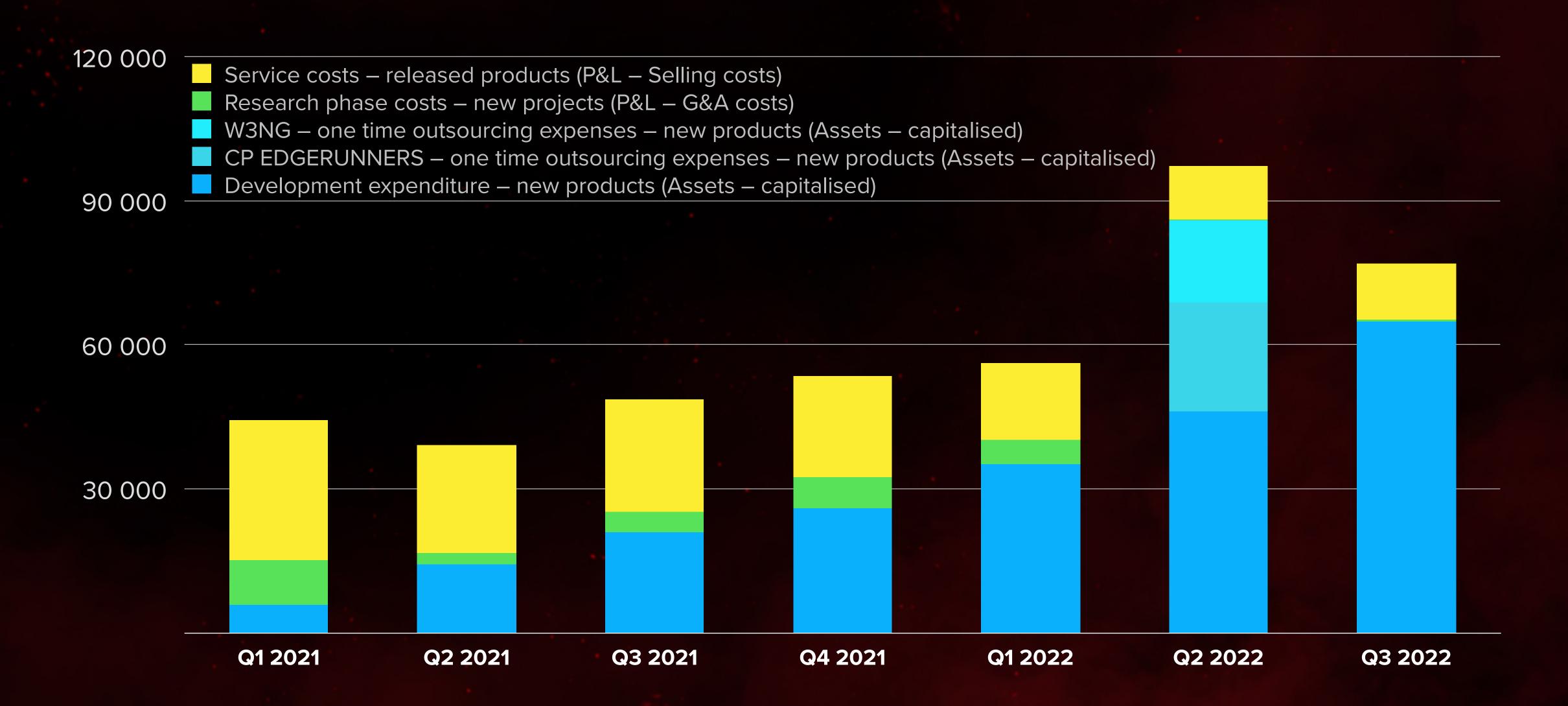
CD PROJEKT GROUP – ASSETS

Assets	30.06.2022	30.09.2022	CHANGE	CHANGE %
Non-current assets	1 039 127	1092237	53 110	5%
Expenditure on development projects	434 055	449 468	15 413	4%
– new development during Q3 2022			64 859	
– costs recognized during Q3 2022			-49 446	
Other financial assets *	173 589	197 509	23 920	14%
Property, plant and equipment	129 155	131 431	2 276	2%
Intangible assets	69 764	69 952	188	0%
Shares in non-consolidated subordinated entities	67 055	72 195	5 140	8%
Other non-current assets	165 509	171 682	6 173	4%
Current assets	1 157 539	1 138 568	-18 971	-2%
Inventories	15 136	14 492	-644	-4%
Trade receivables	63 220	147 246	84 026	133%
Other receivables	53 865	49 868	-3 997	-7%
Prepayments and deferred costs	20 717	28 067	7 350	35%
Other financial assets *	319 572	289 662	-29 910	-9%
Cash and bank deposits *	685 029	609 233	-75 796	-11%
Total assets	2 196 666	2 230 805	34 139	2%
*Cash, bank deposits and T-bonds — total	1 178 190	1 095 722	-82 468	-7%

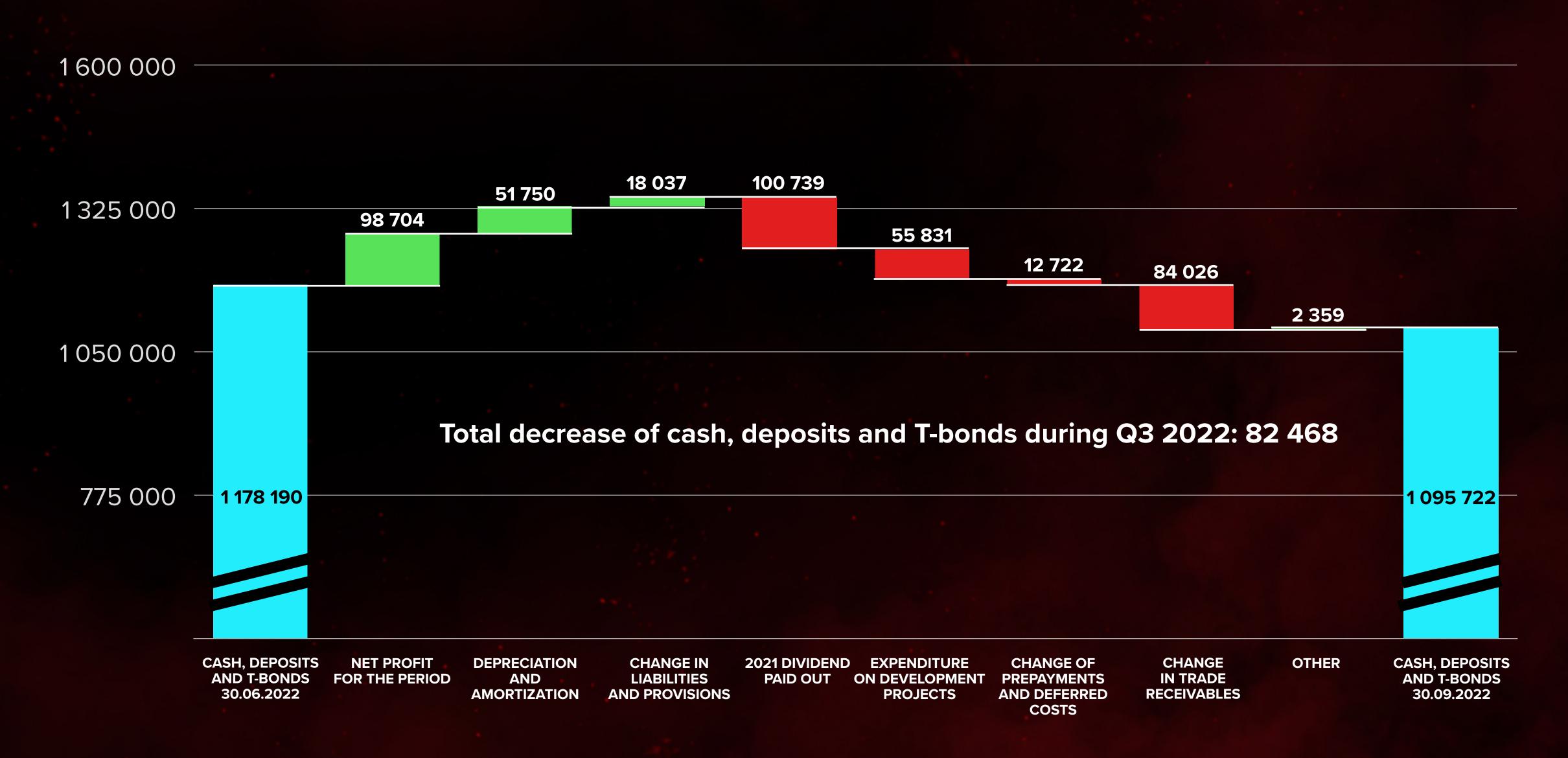
CD PROJEKT GROUP – EQUITY AND LIABILITIES

Equity and liabilities	30.06.2022	30.09.2022	CHANGE	CHANGE %
Equity	1903 244	1998 523	95 279	5%
Liabilities	293 422	232 282	-61 140	-21%
Liabilities	230 442	148 263	-82 179	-36%
Deferred income	23 186	24 767	1 581	7%
Provisions	39 794	59 252	19 458	49%
– bonuses	22 128	41 402	19 274	87%
costs/expenses	17 666	17 850	184	1%
Total liabilities and equity	2 196 666	2 230 805	34 139	2%

CD PROJEKT RED — PRODUCT RESEARCH, DEVELOPMENT & SERVICE COSTS



CD PROJEKT GROUP — CASH FLOW





LEGAL DISCLAIMER

This presentation was created by CD PROJEKT S.A. ("CD PROJEKT").

Data contained in this presentation is valid as of the day of its preparation. Consequently, this presentation will not be subject to changes, updates or modifications to account for events which might occur after this day.

The presentation outlines the activities of CD PROJEKT and the CD PROJEKT Group. It is purely informative in scope and should not be regarded as offering investment advice. Information contained in this presentation must not be construed as assurances, projections or forecasts regarding future accomplishments or earnings of CD PROJEKT or of the CD PROJEKT Group.

Although due diligence was applied in preparing this presentation, it may nevertheless contain ambiguities. Under no circumstances should this presentation be construed as a purchase recommendation, an invitation to subscribe to, or an offer to recommend purchase or subscription to any securities issued by CD PROJEKT.

The recipients of this presentation bear all responsibility for their own analyses and assessments regarding the status of the market as well as the condition and potential future earnings of CD PROJEKT which may be based on information contained herein. CD PROJEKT wishes to advise all parties accessing this presentation that the sole authoritative source of information concerning the Company's earnings, projections, events and indicators is represented by the current and periodic reports published by CD PROJEKT in the course of discharging its reporting obligations under Polish law.

This presentation is not to be circulated in territories and states where public circulation and sharing of information contained herein may be subject to legal restrictions. Parties accessing this presentation are advised to familiarize themselves with any such restrictions beforehand.

CD PROJEKT S.A. or any of its affiliates in the capital group ("CD PROJEKT") with regards to any kind of, either sponsored or unsponsored ADR ("alternative depositary receipts") or any other financial instruments of this kind ("Financial Instruments") does not (i) make any warranties, expressed or implied, as to the accuracy, adequacy or completeness or any of the information connected with the Financial Instruments, (ii) support or encourage the creation of any kind of the Financial Instruments. CD PROJEKT does not represent any depository institution, bank or anyone nor should any such entity/person.

CD PROJEKT shall have no responsibility or liability for the Financial Instruments. In case of any question, the holder of any Financial Instruments (as defined above) shall receive all the essential information at the institution issuing such Financial Instruments or any institution supporting such issuance of the Financial Instruments.