



#### DEVELOPMENT SUPPORT FOR CYBERPUNK 2077 - WHERE WE STAND

We've released 10 patches and hotfixes addressing a range of performance and stability issues.

Successive updates have significantly improved gameplay experience for all players.

Cyberpunk 2077 returned to PlayStation Store on 21 June 2021, marking a significant milestone in our effort to improve the game.

Patch 1.3, released in August, also included a batch of free DLCs.











FEATURES

- VISUAL UPGRADES - ALL GAME EXPANSIONS -

EXTRA ITEMS
INSPIRED BY THE
NETFLIX SERIES

NETFLIX

Target date for the next-gen version: late 2021





Digital Scapes became part of our team as

# CD PROJEKT RED VANCOUVER

#### GRADUALLY REDIRECTING OUR DEVELOPMENT STAFF TO NEW PROJECTS



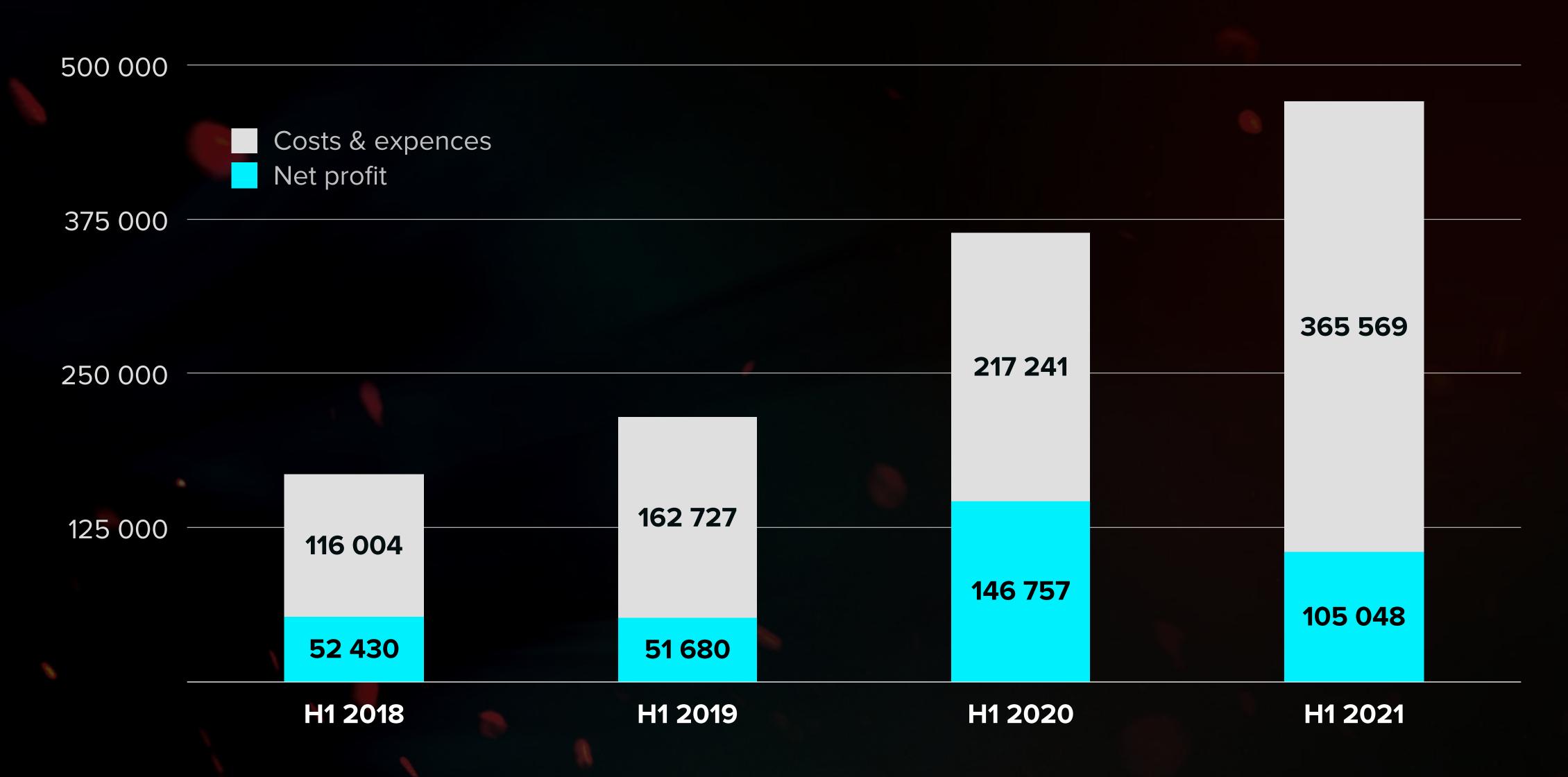
 10



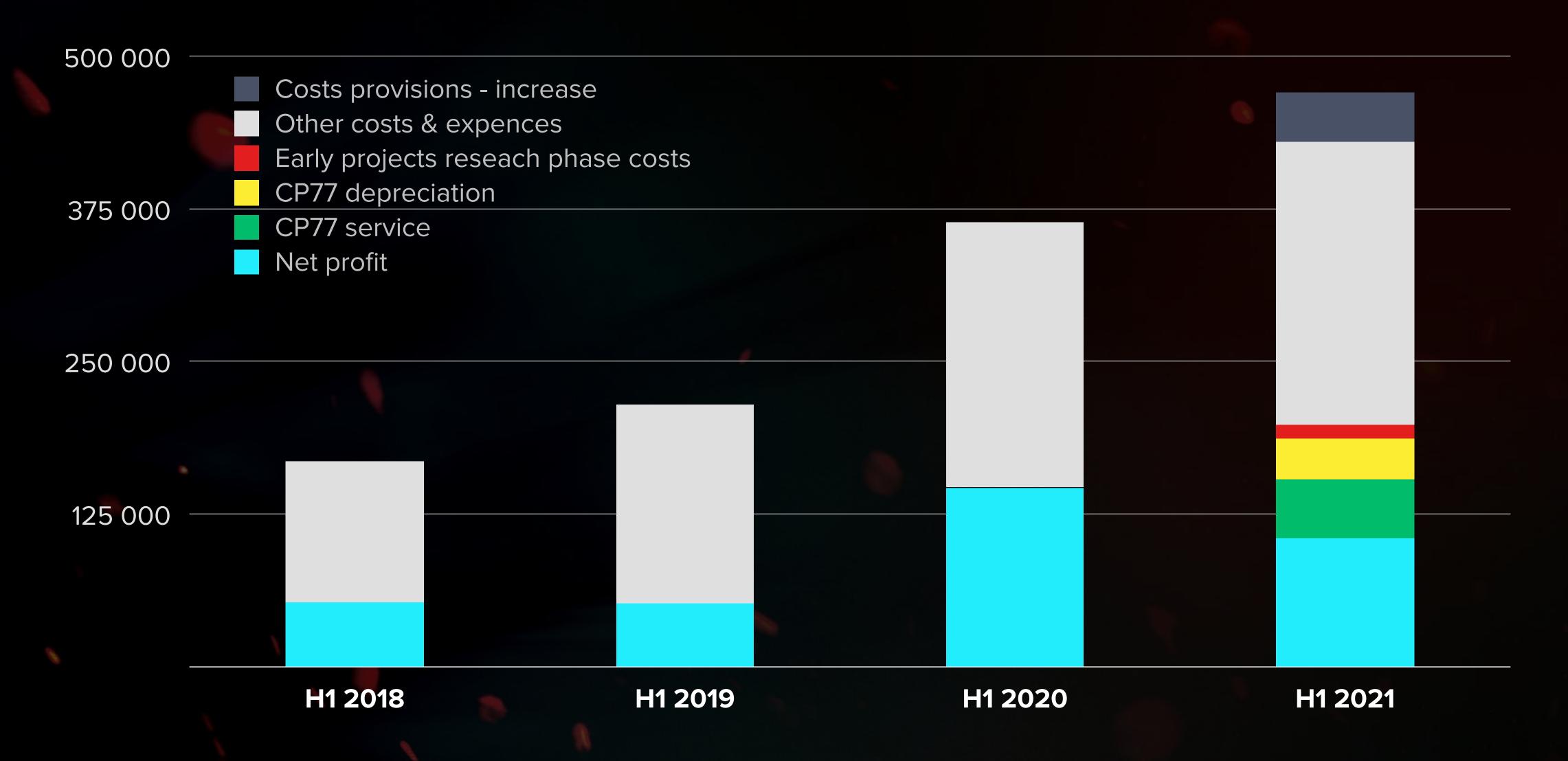
## CD PROJEKT GROUP — PROFIT AND LOSS ACCOUNT

	CD PROJEI	KT GROUP	RED	GOG		H1 2021
	H1 2020	H1 2021	H1 2021	H1 2021	eliminations	Vs H1 2020
Sales revenues	363 998	470 617	371 911	106 333	-7 627	29%
Revenues from sales of products	237 665	366 986	359 938	4 346	2 702	54%
<ul> <li>– CP77 unused sales provisions – decrease</li> </ul>		<i>39 521</i>	39 521			
Revenues from sales of services	774	3 687	4 957	139	-1 409	376%
Revenues from sales of goods and materials	125 559	99 944	7 016	101 848	-8 920	-20%
Cost of products, goods and materials sold	107 402	162 171	92 051	76 860	-6 740	<b>51</b> %
Cost of products and services sold	14 980	87 894	85 589	2 827	-522	487%
<ul> <li>– CP77 costs provisions – increase</li> </ul>		40 636	40 636			
<ul><li>– CP77 depreciation</li></ul>		34 047	34 047			
Cost of goods and materials sold	92 422	74 277	6 462	74 033	-6 218	-20%
Gross profit from sales	256 596	308 446	279 860	29 473	-887	20%
Operating costs	100 512	185 832	152 419	34 158	-745	85%
Selling costs	72 147	131 183	101 647	30 330	-794	82%
- CP77 service		47 805	47 805			
General and administrative costs	25 860	54 187	50 202	4 085	-100	110%
<ul> <li>– early projects research phase costs</li> </ul>	<i>1</i> 35	11 224	11 224			
<ul><li>– "stock option plan"</li></ul>	7 930	17 879	16 996	883		
Other costs and revenues	2 505	462	570	-257	149	-82%
EBIT	156 084	122 614	127 441	-4 685	-142	-21%
Financial revenues less expenses	4 765	-6 749	-6 323	-471	45	-242%
Income tax	14 092	10 817	11 523	-697	-9	-23%
Net profit	146 757	105 048	109 595	-4 459	-88	-28%
Net profitability	40,3%	22,3%	29,5%	-4,2%		

## CD PROJEKT GROUP REVENUES — PROFIT VS. COSTS AND EXPENSES



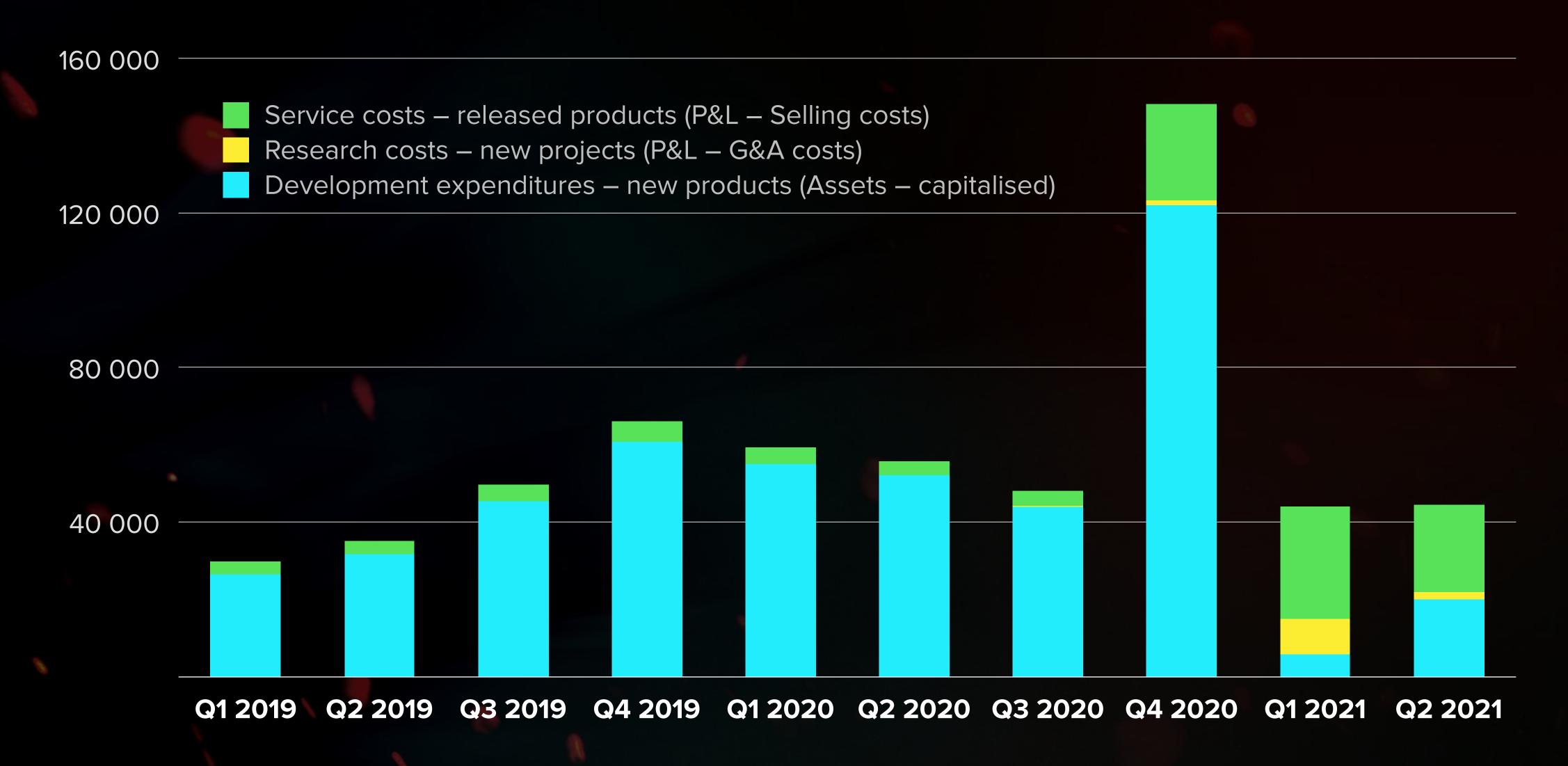
## CD PROJEKT GROUP REVENUES — PROFIT VS. COSTS AND EXPENSES



# CD PROJEKT GROUP — BALANCE SHEET

ASSETS	31.12.2020	30.06.2021	change	change %
Fixed assets	759 999	945 128	185 129	24%
Expenditures on development projects	406 798	379 387	-27 411	-7%
Other financial assets*	51 588	211 961	160 373	311%
Other fixed assets	301 613	353 780	52 167	17%
Working assets	2 130 300	1 202 302	-927 998	-44%
Inventories	6 957	16 903	9 946	143%
Receivables	1 275 813	248 040	-1 027 773	-81%
Deferrals	13 383	11 382	-2 001	-15%
Other financial assets*	106 444	206 804	100 360	94%
Cash and bank deposits*	727 703	719 173	-8 530	-1%
TOTAL ASSETS	2 890 299	2 147 430	-742 869	-26%
*Cash, bank deposits and T-bonds — total	874 688	1 129 406	254 718	29%
EQUITY AND LIABILITIES	31.12.2020	30.06.2021	change	change %
Equity	2 183 177	1806363	-376 814	-17%
Liabilities	707 122	341 067	-366 055	-52%
Liabilities	172 432	138 181	-34 251	-20%
Deferred revenues	48 721	41 591	-7 130	-15%
Provisions	485 969	161 295	-324 674	-67%
<ul><li>Bonuses</li></ul>	256 130	22 268	-233 862	-91%
– Sales	194 537	85 985	-108 552	-56%
- Costs	35 302	53 042	17 740	50%
TOTAL EQUITY AND LIABILITIES	2 890 299	2 147 430	-742 869	-26%

## CD PROJEKT RED — PRODUCT RESEARCH, DEVELOPMENT & SERVICE COSTS



16

## CD PROJEKT GROUP — CASH FLOW





# THANK YOU

IR@CDPROJEKT.COM

KAROLINA.GNAS@CDPROJEKT.COM

#### LEGAL DISCLAIMER

This presentation was created by CD PROJEKT S.A. ("CD PROJEKT").

Data contained in this presentation is valid as of the day of its preparation. Consequently, this presentation will not be subject to changes, updates or modifications to account for events which might occur after this day.

The presentation outlines the activities of CD PROJEKT and the CD PROJEKT Group. It is purely informative in scope and should not be regarded as offering investment advice. Information contained in this presentation must not be construed as assurances, projections or forecasts regarding future accomplishments or earnings of CD PROJEKT or of the CD PROJEKT Group.

Although due diligence was applied in preparing this presentation, it may nevertheless contain ambiguities. Under no circumstances should this presentation be construed as a purchase recommendation, an invitation to subscribe to, or an offer to recommend purchase or subscription to any securities issued by CD PROJEKT.

The recipients of this presentation bear all responsibility for their own analyses and assessments regarding the status of the market as well as the condition and potential future earnings of CD PROJEKT which may be based on information contained herein. CD PROJEKT wishes to advise all parties accessing this presentation that the sole authoritative source of information concerning the Company's earnings, projections, events and indicators is represented by the current and periodic reports published by CD PROJEKT in the course of discharging its reporting obligations under Polish law.

This presentation is not to be circulated in territories and states where public circulation and sharing of information contained herein may be subject to legal restrictions. Parties accessing this presentation are advised to familiarize themselves with any such restrictions beforehand.

CD PROJEKT S.A. or any of its affiliates in the capital group ("CD PROJEKT") with regards to any kind of, either sponsored or unsponsored ADR ("alternative depositary receipts") or any other financial instruments of this kind ("Financial Instruments") does not (i) make any warranties, expressed or implied, as to the accuracy, adequacy or completeness or any of the information connected with the Financial Instruments, (ii) support or encourage the creation of any kind of the Financial Instruments. CD PROJEKT does not represent any depository institution, bank or anyone nor should any such entity/person.

CD PROJEKT shall have no responsibility or liability for the Financial Instruments. In case of any question, the holder of any Financial Instruments (as defined above) shall receive all the essential information at the institution issuing such Financial Instruments or any institution supporting such issuance of the Financial Instruments.